

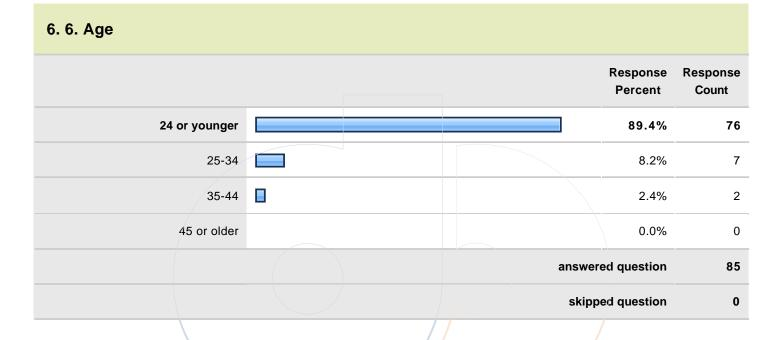
5. 5. What is your residency classification at MSU?

	Response Percent	Response Count
In-state	72.6%	61
Out-of-state	27.4%	23
International	0.0%	0
	answered question	84
	skipped question	1






5. 5. What is your residency classification at MSU? answered question 84 skipped question 1



7. 7. Has either of your parents received a bachelor's degree?		
	Response Percent	Response Count
Yes	49.4%	42
No	50.6%	43
	answered question	85
	skipped question	0



11. 11. Approximately what percent of your University Studies (general education) classes did you take at MSU?

25-49%			ponse rcent	Response Count
50-74% 20.0% 66 75-100% 3.3% 1	Under 25%	6:	63.3%	19
75-100% 3.3% 1	25-49%	1	13.3%	4
answered question 30	50-74%	2	20.0%	6
	75-100%		3.3%	1
skinned guestion 55		answered que	estion	30
Skipped question 33		skipped que	estion	55

12. 12. What has been your attendance status at MSU?

		Response Percent	Response Count
Primarily full-time		98.8%	84
Primarily part-time		1.2%	1
	answe	red question	85
	skipp	ped question	0



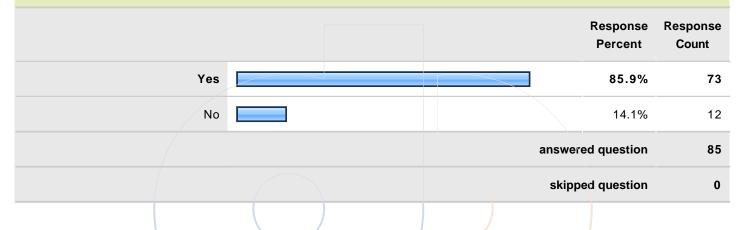
13. 13. In which Residential College are you a member?

		Response Percent	Response Count
Do not know		7.1%	6
Clark College		15.3%	13
Elizabeth College		11.8%	10
Franklin-Springer Colleges		7.1%	6
Hart College		11.8%	10
Hester College		7.1%	6
Regents College		9.4%	8
Richmond College		21.2%	18
White College		9.4%	8
	answere	ed question	85
	skippe	ed question	0



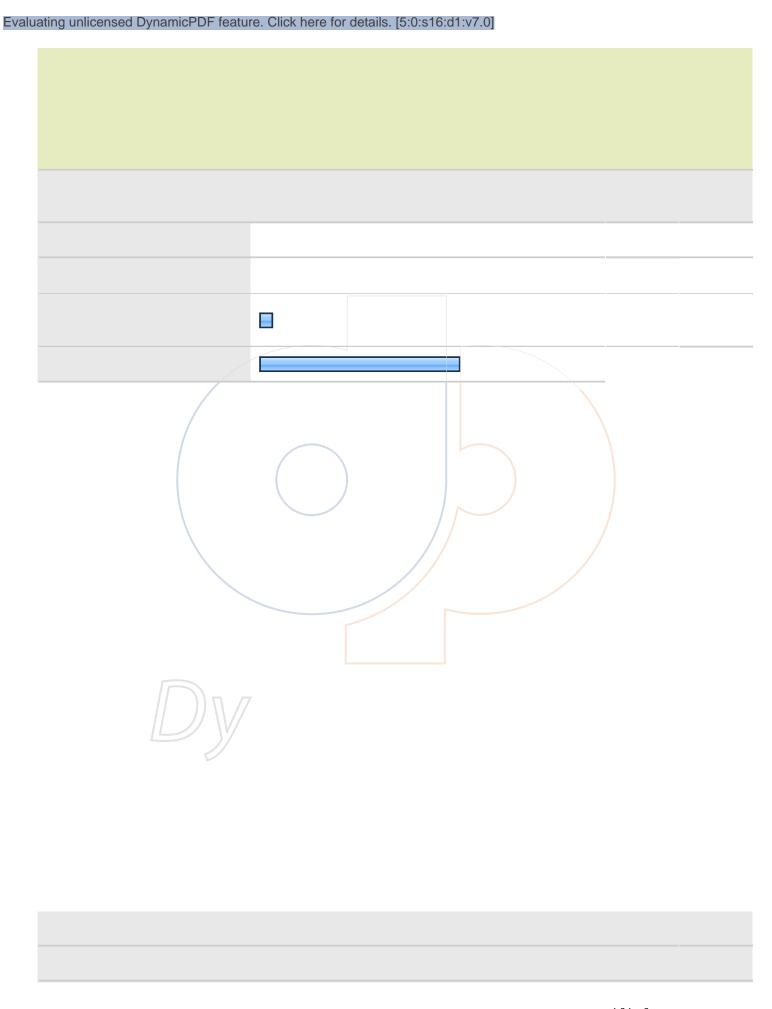
13. 13. In which Residential College are you a member? answered question 85 skipped question 0

14. 14. Have you ever received any type of Financial Aid while at MSU? (scholarships, grants, work-study, etc.)



15. 15. How many years will it take you to complete your degree from the point of your initial enrollment in college (including any time at a previous institution)?

	Respo Perc	
Two		7.1% 6
Three	20	0.2% 17
Four	54	1.8% 46
Five	1:	3.1% 11
Six		2.4% 2
More than six		2.4% 2
	answered ques	stion 84
	skipped ques	stion 1



17. 17. Please identify the program/major in which you are earning a degree. If you have a double major, check both of your majors. (Note: Liberal Arts and Integrated Studies Students, check Liberal Arts or Integrated Studies. Do not check your field of study as a major.)

Civil Engineering Technology (bachelor's)		0.0%	0
Communication Disorders		0.0%	0
Community Health		0.0%	0
Computer Information Systems		0.0%	0
Computer Science		0.0%	0
Creative Writing (BFA)		0.0%	0
Criminal Justice		0.0%	0
Economics		0.0%	0
Electromechanical Engineering Technology		0.0%	0
Elementary School Education		0.0%	0
Engineering Graphics & Design		0.0%	0
Engineering Physics		0.0%	0
English		0.0%	0
English Education (TESOL)		0.0%	0
Exercise Science		0.0%	0
Finance		0.0%	0
French		0.0%	0
General Studies (associate's)		0.0%	0
Geosciences		0.0%	0
German		0.0%	0
	answered	question	85
	skipped	question	0

17. 17. Please identify the program/major in which you are earning a degree. If you have a double major, check both of your majors. (Note: Liberal Arts and Integrated Studies Students, check Liberal Arts or Integrated Studies. Do not check your field of study as a major.)

Graphic Communications Media Health & Physical Education Health Information Administration History Industrial Technology (associate's) Integrated Studies (BIS)	0.0% 0.0% 0.0% 0.0% 0.0% 0.0%	0 0 0 0
Health Information Administration History Industrial Technology (associate's)	0.0% 0.0% 0.0%	0 0
History Industrial Technology (associate's)	0.0%	0
Industrial Technology (associate's)	0.0%	0
(associate's)	0.0%	
Integrated Studies (BIS)		0
	0.000	
Interdisciplinary Early Childhood Education	0.0%	0
Interior Design	0.0%	0
International Business	0.0%	0
International Studies	0.0%	0
Japanese	0.0%	0
Journalism	0.0%	0
Learning & Behavior Disorders	0.0%	0
Liberal Arts	0.0%	0
Logistics & Supply Chain Management	0.0%	0
Management	0.0%	0
Manufacturing Technology	0.0%	0
Marketing	0.0%	0
Mathematics	0.0%	0
	answered question	85
	skipped question	0

17. 17. Please identify the program/major in which you are earning a degree. If you have a double major, check both of your majors. (Note: Liberal Arts and Integrated Studies Students, check Liberal Arts or Integrated Studies. Do not check your field of study as a major.)


Middle School Education			0.0%	0
Music			0.0%	0
Music Business			0.0%	0
Nonprofit Leadership Studies			0.0%	0
Nursing			0.0%	0
Nursing/RN to BSN			0.0%	0
Nutrition, Dietetics, & Food Mgmt			0.0%	0
Occupational Safety and Health			0.0%	0
Organizational Communication			0.0%	0
Philosophy			0.0%	0
Physics			0.0%	0
Political Science			0.0%	0
Psychology			0.0%	0
Public Administration			0.0%	0
Public Relations			0.0%	0
Rec2059095 & Leisure Servicel	411.088 548.113 I 0 548	.113 l h W n Q BT 0 0 0 rg 0	0 0 RG 0.985 w /GS0 gs /	T1_1 6.
			answered question	85
			<u>.</u>	03
			skipped question	C

19. 21. Which best describes your situation?

	Response Percent	Response Count
Did not change major/area	67.1%	57
Did not initially declare major/area	0.0%	0
Changed major/area	32.9%	28
	answered question	85
	skipped question	0



2016-17 ÌìÃÀ '& Peraior Survey



22. 24. What time would you have preferred?

	Response Percent	Response Count
Late afternoon	0.0%	0
Evening	50.0%	1
Weekend	0.0%	0
During the day	50.0%	1
Online	0.0%	0
	answered question	2
	skipped question	83

23. 25. Which best describes the location where you completed the majority of your courses?

	Response Percent	Response Count
Murray	98.8%	84
Paducah	0.0%	0
Ft. Campbell	0.0%	0
Madisonville	0.0%	0
Hopkinsville	0.0%	0
Henderson	0.0%	0
Online	0.0%	0
Other (please specify)	1.2%	1
	answered question	85
	skipped question	0

	Response Percent	Respons Count
Yes	91.8%	7
No	8.2%	
	answered question	8
	skipped question	
	extra semester or more to complete degree requireme	
25. 27. Did it take you an Murray State?	extra semester or more to complete degree requireme	ents at
	extra semester or more to complete degree requirements Response Percent	Respons Count
	Response	Respons
	Response	Respons
	Response	Respons Count
	Response Percent	Respons
	Response Percent answered question	Respons Count
	Response Percent answered question	Respons Count

26. 28. Why did it take you an extra semester or more?

		Response Percent	Response Count
Work obligation limited my enrollment.		4.8%	1
Family obligations limited my enrollment.		9.5%	2
Tuition and other costs of attendance limited my enrollment.		9.5%	2
A decision to change majors added to my requirements.		23.8%	5
A required course or courses were not offered.		28.6%	6
Credits were lost transferring to Murray State.		9.5%	2
Other (please specify)		23.8%	5
	answer	ed question	21
	skipp	ed question	64



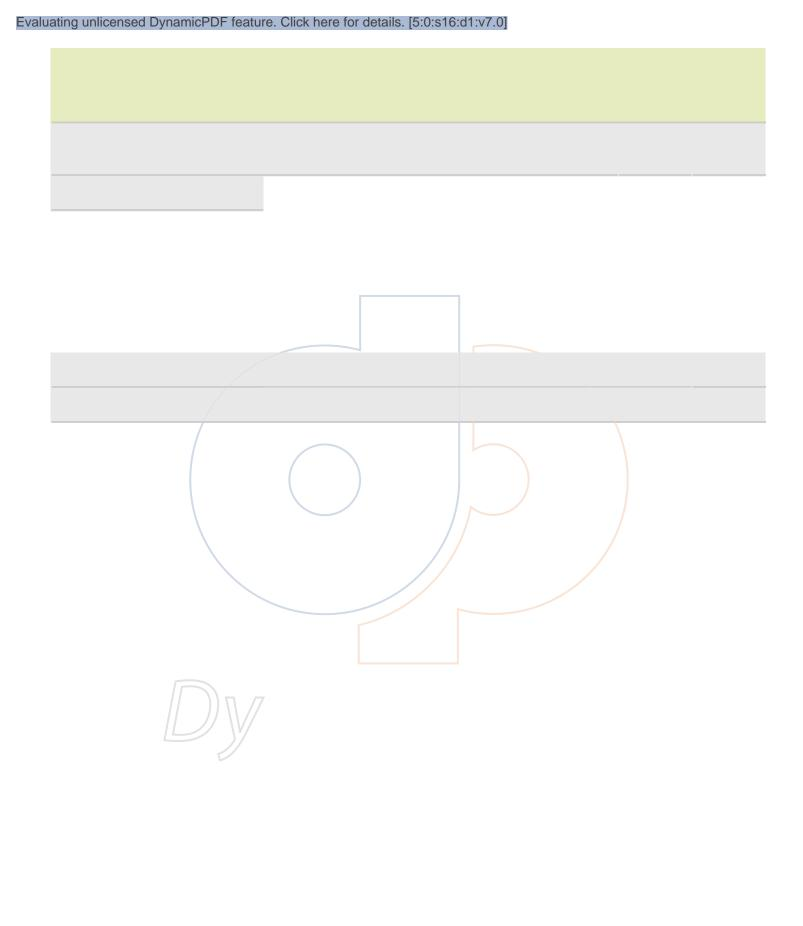
26. 28. Why did it take you an extra semester or more? answered question 21 skipped question 64

27. 29. Did you have trouble getting any course(s) you needed while at Murray State?

	Response Percent	Response Count
Yes	29.4%	25
No	70.6%	60
	answered question	85
	skipped question	0

28. 30. Why did you have trouble getting the course?

	Response Percent	Response Count
The course was not offered the semester I needed it.	28.0%	7
The course was not offered at hours convenient to my work schedule.	4.0%	1
The course was not offered at hours suitable for my school schedule.	20.0%	5
All course sections were closed.	44.0%	11
I was unaware of the prerequisites for the course.	4.0%	1
	answered question	25
	skipped question	60



31. 33. Which statement best describes your experience with academic advising in your major/area?


		Response Percent	Response Count
Cannot judge; I did not make use of the opportunity.		2.4%	2
was satisfied with information my			
	answe	ered question	84
	skip	ped question	•


;129ad6incomple7 0 o8.1islead 41I 411.088 548.1314(84)Tj ET Q Q q3.6n Q BT 0 0 0 rg 0 0 0 RG 0.985 w

31. 33. Which statement best describes your experience with academic advising in your major/area?

answered question

84





32. Questions 34-48 For each of these items, indicate the extent to which you were satisfied.


				skipped	I question	2
				answered	l question	83
48. Computer, individual and group work spaces available within University Libraries (Waterfield, Pogue and Overby)	29.3% (24)	64.6% (53)	6.1% (5)	0.0% (0)	3.23	82
47. Access to on-hand or electronic library resources	31.3% (26)	61.4% (51)	7.2% (6)	0.0% (0)	3.24	83
46 Effectiveness of library personnel in meeting your information needs	31.7% (26)	63.4% (52)	4.9% (4)	0.0% (0)	3.27	82

33. Questions 49-55 University Studies is designed to offer you a broad base of skills and knowledge and to prepare you for upper division study. Please indicate how effective University Studies at Murray State was in helping you achieve these goals.

	Very effective	Effective	Ineffective	Very ineffective	Rating Average	Rating Count
49. Writing skills	23.8% (19)	73.8% (59)	2.5% (2)	0.0% (0)	3.21	80
50. Speaking skills	27.5% (22)	68.8% (55)	2.5% (2)	1.3% (1)	3.23	80
51. Critical thinking skills	27.5% (22)	68.8% (55)	2.5% (2)	1.3% (1)	3.23	80
52. Technology skills/computer skills	27.8% (22)	65.8% (52)	5.1% (4)	1.3% (1)	3.20	79
53. General knowledge in the liberal arts and sciences	23.8% (19)	66.3% (53)	6.3% (5)	3.8% (3)	3.10	80
54. International perspectives	21.3% (17)	66.3% (53)	6.3% (5)	6.3% (5)	3.03	80
55. Stimulation of interest in areas outside your chosen field of study	25.0% (20)	65.0% (52)	6.3% (5)	3.8% (3)	3.11	80
				answere	ed question	80
		skipped question				

34. Questions 56-89For each of these services, activities or programs that you used, please indicate the extent to which you were satisfied that they met your needs. For those that you did not use, mark the "Did Not Use" option.

	Very satisfied	Satisfied	Dissatisfied	Very dissatisfied	Did Not Use	Rating Average	Rating Count
56. African-American/Multicultural Student Services	1.3% (1)	5.0% (4)	0.0% (0)	0.0% (0)	93.8% (75)	3.20	80
57. Blackboard/Canvas	33.8% (27)	63.8% (51)	2.5% (2)	0.0% (0)	0.0% (0)	3.31	80
58. Career Services Office	15.0% (12)	47.5% (38)	1.3% (1)	0.0% (0)	36.3% (29)	3.22	80
59. Cultural programming and activities	6.3% (5)	11.3% (9)	1.3% (1)	0.0% (0)	81.3% (65)	3.27	80
60. Degree audit (MAP report)	45.0% (36)	47.5% (38)	1.3% (1)	0.0% (0)	6.3% (5)	3.47	80
61. Financial Aid Office customer service	18.8% (15)	50.0% (40)	8.8% (7)	2.5% (2)	20.0% (16)	3.06	80
62. Dining Services	17.5% (14)	58.8% (47)	5.0% (4)	0.0% (0)	18.8% (15)	3.15	80
63. Graduation Office	18.8% (15)	56.3% (45)	1.3% (1)	0.0% (0)	23.8% (19)	3.23	80
64. Greek life and activities	11.3% (9)	16.3% (13)	0.0% (0)	5.0% (4)	67.5% (54)	3.04	80
65. Health Services	16.5% (13)	49.4% (39)	5.1% (4)	0.0% (0)	29.1% (23)	3.16	79
66. Honor Societies/Departmental Clubs/Special Interest Organizations	18.8% (15)	32.5% (26)	1.3% (1)	1.3% (1)	46.3% (37)	3.28	80
67. International programs and activities	7.5% (6)	15.0% (12)	0.0% (0)	0.0% (0)	77.5% (62)	3.33	80
					answere	d question	80
					skippe	d question	5



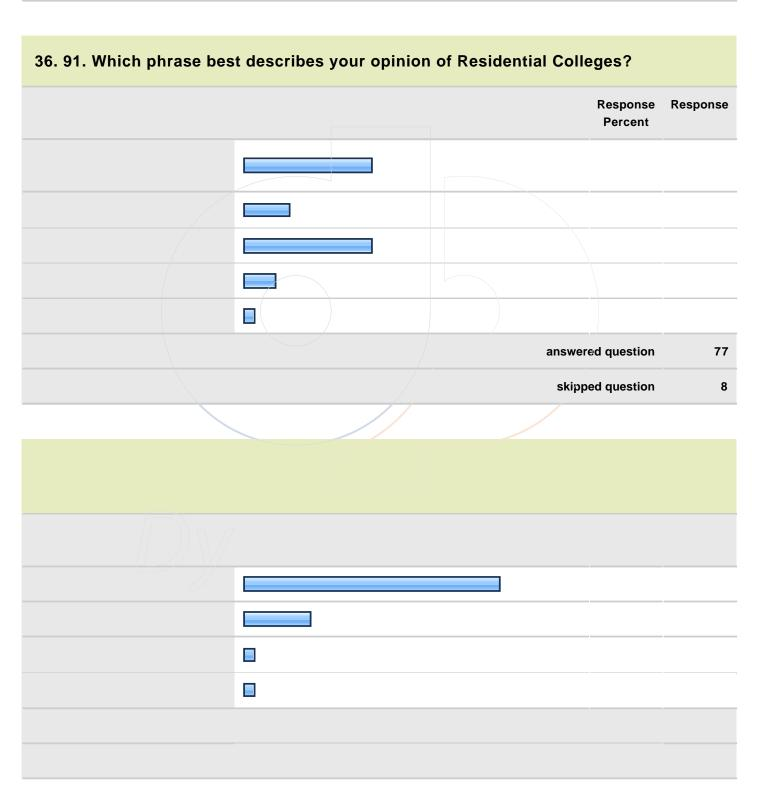
35. 90. To what extent did you participate in Residential College activities?

	Response Percent	Response Count
Did not participate	53.2%	41
Frequently	7.8%	6
Occasionally	19.5%	15
Seldom	19.5%	15
	answered question	77
	skipped question	8





35. 90. To what extent did you participate in Residential College activities?	
answered question	77
skipped question	8



38. Questions 93-102 The University has formulated ten desired "Characteristics of the Murray State University Graduate." Please indicate how effective your MSU experience was in enhancing your abilities in each area.


	Very effective	Effective	Ineffective	Very ineffective	Rating Average	Rating Count
93. Engage in mature, independent and creative thought and express that thought effectively in oral and written communication;	31.5% (23)	65.8% (48)	2.7% (2)	0.0% (0)	3.29	73
94. Understand and apply the critical and scientific methodologies that academic disciplines employ to discover knowledge and ascertain its validity;	31.5% (23)	61.6% (45)	6.8% (5)	0.0% (0)	3.25	73
95. Apply sound standards of information gathering, analysis and evaluation to reach logical decisions;	31.5% (23)	65.8% (48)	2.7% (2)	0.0% (0)	3.29	73
96. Understand the roles and applications of science and technology in the solution of the problems of a changing world;	34.2% (25)	61.6% (45)	4.1% (3)	0.0% (0)	3.30	73
97. Demonstrate a critical understanding of the world's historical, literary, philosophical and artistic traditions;	26.8% (19)	63.4% (45)	9.9% (7)	0.0% (0)	3.17	71
98. Understand the dynamics of cultural diversity, of competing economic and political systems, and of complex moral and ethical issues;	29.2% (21)	63.9% (46)	5.6% (4)	1.4% (1)	3.21	72
99. Understand the nature of and engage in ethical behavior and responsible citizenship;	28.8% (21)	65.8% (48)	4.1% (3)	1.4% (1)	3.22	73
				answere	73	
				skippe	12	

38. Questions 93-102 The University has formulated ten desired "Characteristics of the Murray State University Graduate." Please indicate how effective your MSU experience was in enhancing your abilities in each area.

100. Understand the importance of the behaviors necessary to maintain a healthy lifestyle;	32.9% (24)	58.9% (43)	5.5% (4)	2.7% (2)	3.22	73
101. Demonstrate mastery of a chosen field of study;	43.8% (32)	53.4% (39)	2.7% (2)	0.0% (0)	3.41	73
102. Value intellectual pursuit and continuous learning in a changing world.	35.6% (26)	57.5% (42)	6.8% (5)	0.0% (0)	3.29	73
				answered	question	73
				skipped	question	12







41. 105. If you intend to work full-time, what do you expect your salary to be?

		Response Percent	Response Count
Above \$75,000		1.4%	1
\$65,000 - \$75,000		2.7%	2
\$55,000 - \$64,999		5.5%	4
\$45,000 - \$54,999		21.9%	16
\$35,000 - \$44,999		20.5%	15
\$25,000 - \$34,999		26.0%	19
Below \$25,000		1.4%	1
Does not apply		20.5%	15
	answer	ed question	73
	skipp	ed question	12




41. 105. If you intend to work full-time, what do you expect your salary to be? answered question 73 skipped question 12

42. 106. If you intend to continue your education, please indicate which statement best describes the institution you will attend.

	Resp Perc		Response Count
Murray State University	2	6.0%	19
University/College in Kentucky		5.5%	4
University/College outside Kentucky	1	7.8%	13
Does not apply	50	0.7%	37
	answered que	stion	73
	skipped que	stion	12

43. 107. "I would recommend Murray State University to a prospective student."

	Response Percent	Response Count
Strongly agree	71.6%	53
Agree	24.3%	18
Disagree	1.4%	1
Strongly disagree	2.7%	2
	answered question	74
	skipped question	11



45. 17. Please identify the program/major in which you are earning a degree. If you have a double major, check both of your majors. (Note: Liberal Arts and Integrated Studies Students, check Liberal Arts or Integrated Studies. Do not check your field of study as a major.)

		answered	Response Percent	Response Count
Accounting Accounting				
	\			
		<u>)</u>		
			ed question	0
		skipp	ed question	85

Career & Technical Education (associate's)			0.0%	
Career & Technical Education (bachelor's)			0.0%	
Criminal Justice			0.0%	
Elementary School Education			0.0%	
Health & Physical Education			0.0%	
nterdisciplinary Early Childhood Education			0.0%	
Learning & Behavior Disorders	\		0.0%	
Middle School Education			0.0%	

45. 17. Please identify the program/major in which you are earning a degree. If you have a double major, check both of your majors. (Note: Liberal Arts and Integrated Studies Students, check Liberal Arts or Integrated Studies. Do not check your field of study as a major.)

Sociology		
Sociology		
		,
	answered question	0
	skipped question	85

