

3. 3. Ethnic Background		
	Response Percent	Response Count
White	95.0%	19
Black/African-American	5.0%	1
Asian	0.0%	0
Hispanic/Latino	0.0%	0
American Indian/Alaskan Native	0.0%	0
Native Hawaiian/Other Pacific Islander	0.0%	0
Two or more races	0.0%	0
	answered question	20
	skipped question	0

4. 4. Are you a U.S. citizen? Response Response Percent Count Yes 100.0% 20 No 0.0% answered question 20 skipped question

0

0


5. 5. What is your residen	cy classification at MSU?	
	Response Percent	Response Count
In-state	75.0%	15
Out-of-state	25.0%	5
International	0.0%	0
	answered question	20
	skipped question	0
Dy		

5. 5. What is your residency classification at MSU?	
answered question	20
skipped question	0

	Response Percent	Response Count
	90.0%	18
	10.0%	2
	0.0%	0
	0.0%	0
answere	ed question	20
skippe	ed question	0
		10.0%


7. 7. Has either of your parents received a bachelor's degree?

Response Percent	Response Count
Yes 63.2%	12
No 36.8%	7
answered question	19
skipped question	1



11. 11. Approximately what percent of your University Studies (general education) classes did you take at MSU?

Respon Count	Response Percent	
	50.0%	
	12.5%	
	25.0%	
	12.5%	
	answered question	
	skipped question	
		r attendance status at MSU?
Respon	Response Percent	r attendance status at MSU?
	_	r attendance status at MSU?
	_	r attendance status at MSU?
	_	ar attendance status at MSU?



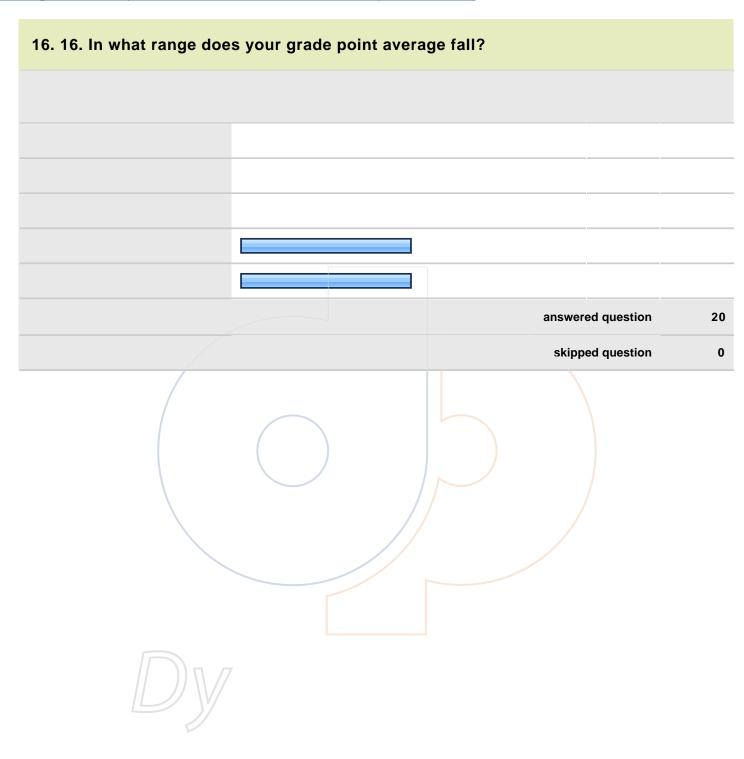
13. 13. In which Residential College are you a member?	
answered question	20
skipped question	0

14. 14. Have you ever received any type of Financial Aid while at MSU? (scholarships, grants, work-study, etc.)

Respons Count	Response Percent		
1	85.0%		Yes
	15.0%		No
2	ed question	answere	
	ed question	skippe	

15. 15. How many years will it take you to complete your degree from the point of your initial enrollment in college (including any time at a previous institution)?

	Response Percent	Response Count
Two	0.0%	0
Three	15.0%	3
Four	65.0%	13
Five	5.0%	1
Six	10.0%	2
More than six	5.0%	1
	answered question	20
	skipped question	0




		Response Percent	Response Count
Accounting		0.0%	0
Advertising		0.0%	0
Agricultural Science & Technology (associate's)		0.0%	0
Agricultural Science (bachelor's)		0.0%	0
Animal Technology/Animal-Equine		0.0%	0
Animal Technology/Vet Tech, Pre-Vet		0.0%	0
Applied Physics		0.0%	0
Art		0.0%	0
Athletic Training		0.0%	0
Biology		0.0%	0
Business Administration (associate's)		0.0%	0
Business Administration (bachelor's)		0.0%	0
Career & Technical Education (associate's)		0.0%	0
Career & Technical Education (bachelor's)		0.0%	0
Chemistry		0.0%	0
Civil Engineering Technology (associate's)		0.0%	0
	answer	ed question	20
	skipp	ed question	0

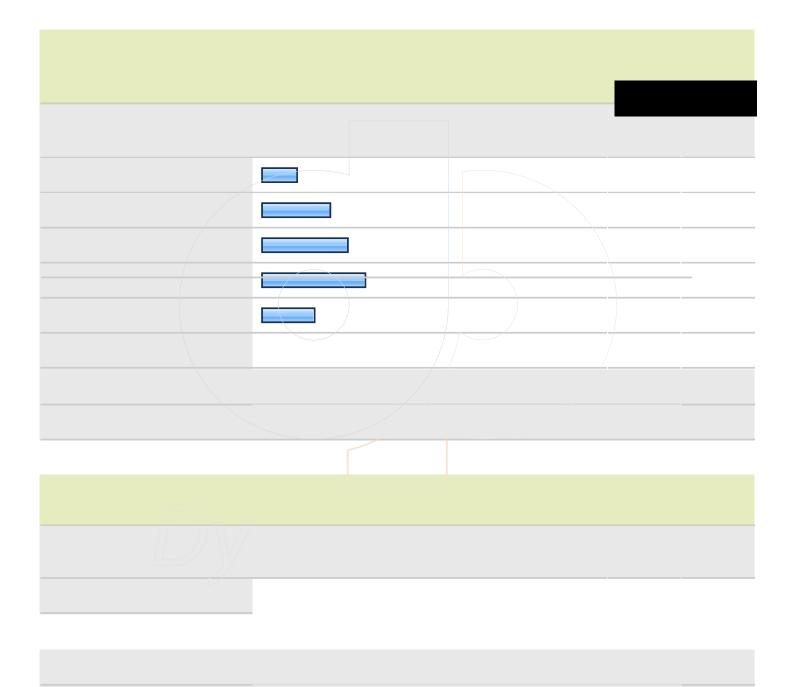
Civil Engineering Technology (bachelor's)		0.0%	0
Communication Disorders		100.0%	20
Community Health		0.0%	0
Computer Information Systems		0.0%	0
Computer Science		0.0%	0
Creative Writing (BFA)		0.0%	0
Criminal Justice		0.0%	0
Economics		0.0%	0
Electromechanical Engineering Technology		0.0%	0
Elementary School Education		0.0%	0
Engineering Graphics & Design		0.0%	0
Engineering Physics		0.0%	0
English		0.0%	0
English Education (TESOL)		0.0%	0
Exercise Science		0.0%	0
Finance		0.0%	0
French		0.0%	0
General Studies (associate's)		0.0%	0
Geosciences		0.0%	0
German		0.0%	0
	answered	question	20
	skipped	question	0

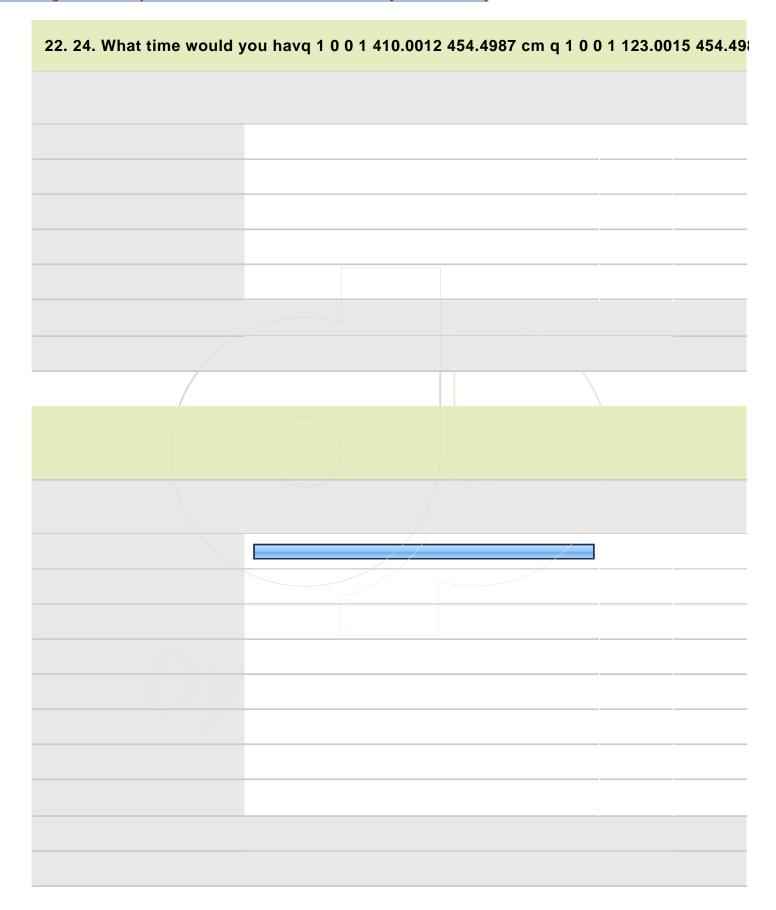
Graphic Communications Media		0.0%	0
Health & Physical Education		0.0%	0
Health Information Administration		0.0%	0
History		0.0%	0
Industrial Technology (associate's)		0.0%	0
Integrated Studies (BIS)		0.0%	0
Interdisciplinary Early Childhood Education		0.0%	0
Interior Design		0.0%	0
International Business		0.0%	0
International Studies		0.0%	0
Japanese		0.0%	0
Journalism		0.0%	0
Learning & Behavior Disorders		0.0%	0
Liberal Arts		0.0%	0
Logistics & Supply Chain Management		0.0%	0
Management		0.0%	0
Manufacturing Technology		0.0%	0
Marketing		0.0%	0
Mathematics		0.0%	0
	answered	question	20
	skipped	question	0

	ski	oped question	0
	answ	ered question	20
Telecommunications Systems Mgmt		0.0%	0
Spanish		0.0%	0
Sociology		0.0%	0
Social Work		0.0%	0
Recreation & Leisure Services		0.0%	0
Public Relations		0.0%	0
Public Administration		0.0%	0
Psychology		0.0%	0
Political Science		0.0%	0
Physics		0.0%	0
Philosophy		0.0%	0
Organizational Communication		0.0%	0
Occupational Safety and Health		0.0%	0
Nutrition, Dietetics, & Food Mgmt		0.0%	0
Nursing/RN to BSN		0.0%	0
Nursing		0.0%	0
Nonprofit Leadership Studies		0.0%	0
Music Business		0.0%	0
Music		0.0%	0
Middle School Education		0.0%	0



	Response Percent	Respon: Count
Did not change major/area	75.0%	
id not initially declare major/area	0.0%	
Changed major/area	25.0%	
	answered question	
	skipped question	





24. 26. Did you take any online courses while at Murray State?

Response Count	Response Percent			
18	90.0%		Yes	
2	10.0%		No	
20	ered question	answe		
0	ped question	skip		

25. 27. Did it take you an extra semester or more to complete degree requirements at Murray State?

	Response Percent	Response Count
Yes	20.0%	4
No	80.0%	16
ar	swered question	20
	skipped question	0



26. 28. Why did it take you an extra semester or more?	
answered question	4
skipped question	16

27. 29. Did you have trouble getting any course(s) you needed while at Murray State? Response Response Percent Count 10.0% 2 Yes 90.0% No 18 answered question 20 skipped question 0 28. 30. Why did you have trouble getting the course? Response Response Percent Count The course was not offered the 50.0% 1 semester I needed it. The course was not offered at 0.0% hours convenient to my work 0 schedule. The course was not offered at hours suitable for my school 50.0% 1 schedule. All course sections were closed. 0.0% 0 I was unaware of the prerequisites 0.0% 0


		for the course.
2	answered question	
18	skipped question	

29. 31. Which statement best describes your experience with off-campus coop/internship?


	Response Percent	Response Count
Cannot judge; I did not have one.	80.0%	16
My experience was very valuable.	0.0%	0
My experience was valuable.	15.0%	3
My experience was of little value.	5.0%	1
My experience was of no value.	0.0%	0
	answered question	20
	skipped question	0

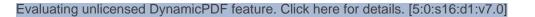
30. 32. Which statement best describes your experience with on-campus facultydirected research, scholarly, or creative project?


	Response Percent	Response Count
Cannot judge; I did not have one.	60.0%	12
My experience was very valuable.	20.0%	4
My experience was valuable.	20.0%	4
My experience was of little value.	0.0%	0
My experience was of no value.	0.0%	0
	answered question	20
	skipped question	0











34. Questions 56-89For each of these services, activities or programs that you used, please indicate the extent to which you were satisfied that they met your needs. For those that you did not use, mark the "Did Not Use" option.

	Very satisfied	Satisfied	Dissatisfied	Very dissatisfied	Did Not Use	Rating Average	Rating Count
56. African-American/Multicultural Student Services	0.0% (0)	11.1% (2)	0.0% (0)	0.0% (0)	88.9% (16)	3.00	18
57. Blackboard/Canvas	5.6% (1)	88.9% (16)	5.6% (1)	0.0% (0)	0.0% (0)	3.00	18
58. Career Services Office	5.6% (1)	33.3% (6)	0.0% (0)	0.0% (0)	61.1% (11)	3.14	18
59. Cultural programming and activities	5.9% (1)	11.8% (2)	0.0% (0)	0.0% (0)	82.4% (14)	3.33	17
60. Degree audit (MAP report)	35.3% (6)	58.8% (10)	0.0% (0)	0.0% (0)	5.9% (1)	3.38	17
61. Financial Aid Office customer service	5.9% (1)	58.8% (10)	5.9% (1)	5.9% (1)	23.5% (4)	2.85	17
62. Dining Services	11.8% (2)	47.1% (8)	5.9% (1)	17.6% (3)	17.6% (3)	2.64	1
63. Graduation Office	5.9% (1)	64.7% (11)	0.0% (0)	5.9% (1)	23.5% (4)	2.92	1
64. Greek life and activities	29.4% (5)	11.8% (2)	0.0% (0)	0.0% (0)	58.8% (10)	3.71	1
65. Health Services	16.7% (3)	50.0% (9)	16.7% (3)	0.0% (0)	16.7% (3)	3.00	1
66. Honor Societies/Departmental Clubs/Special Interest Organizations	17.6% (3)	58.8% (10)	0.0% (0)	0.0% (0)	23.5% (4)	3.23	1
67. International programs and activities	0.0% (0)	17.6% (3)	0.0% (0)	0.0% (0)	82.4% (14)	3.00	1
					answere	d question	1
					skippe	d question	:


68. International student support services	0.0% (0)	5.9% (1)	0.0% (0)	0.0% (0)	94.1% (16)	3.00	17
69. Internet and wireless access for study and research needs	11.1% (2)	61.1% (11)	16.7% (3)	0.0% (0)	11.1% (2)	2.94	18
70. Intramural Sports and Recreation	11.8% (2)	35.3% (6)	0.0% (0)	5.9% (1)	47.1% (8)	3.00	17
71. LGBT programs	0.0% (0)	5.9% (1)	0.0% (0)	0.0% (0)	94.1% (16)	3.00	17
72. Lowry Center/Developmental courses and tutoring	0.0% (0)	17.6% (3)	0.0% (0)	0.0% (0)	82.4% (14	17.6% (3)	0.0%
	,						

34. Questions 56-89For each of these services, activities or programs that you used, please indicate the extent to which you were satisfied that they met your needs. For those that you did not use, mark the "Did Not Use" option.

82. Student Disability Services (SDS)	0.0% (0)	5.9% (1)	0.0% (0)	0.0% (0)	94.1% (16)	3.00	17
83. Transcript requests	27.8% (5)	50.0% (9)	11.1% (2)	0.0% (0)	11.1% (2)	3.19	18
84. Student Support Services (SSS)	5.9% (1)	5.9% (1)	0.0% (0)	0.0% (0)	88.2% (15)	3.50	17
85. Transfer Center	11.8% (2)	23.5% (4)	0.0% (0)	0.0% (0)	64.7% (11)	3.33	17
86. University Counseling Services	0.0% (0)	5.9% (1)	5.9% (1)	0.0% (0)	88.2% (15)	2.50	17
87. Veteran Services	0.0% (0)	5.9% (1)	0.0% (0)	0.0% (0)	94.1% (16)	3.00	17
88. Wellness Center	27.8% (5)	44.4% (8)	11.1% (2)	0.0% (0)	16.7% (3)	3.20	18
89. Women's Center	0.0% (0)	11.8% (2)	0.0% (0)	0.0% (0)	88.2% (15)	3.00	17
					answered	question	18
					skipped	question	2

35. 90. To what extent did you participate in Residential College activities?

	Response Percent	Response Count
Did not participate	44.4%	8
Frequently	5.6%	1
Occasionally	22.2%	4
Seldom	27.8%	5
	answered question	18
	skipped question	2
Dy		



38. Questions 93-102 The University has formulated ten desired "Characteristics of the Murray State University Graduate." Please indicate how effective your MSU experience was in enhancing your abilities in each area.


	Very effective	Effective	Ineffective	Very ineffective	Rating Average	Rating Count
93. Engage in mature, independent and creative thought and express that thought effectively in oral and written communication;	58.8% (10)	41.2% (7)	0.0% (0)	0.0% (0)	3.59	17
94. Understand and apply the critical and scientific methodologies that academic disciplines employ to discover knowledge and ascertain its validity;	29.4% (5)	58.8% (10)	11.8% (2)	0.0% (0)	3.18	17
95. Apply sound standards of information gathering, analysis and evaluation to reach logical decisions;	41.2% (7)	52.9% (9)	5.9% (1)	0.0% (0)	3.35	17
96. Understand the roles and applications of science and technology in the solution of the problems of a changing world;	23.5% (4)	70.6% (12)	5.9% (1)	0.0% (0)	3.18	17
97. Demonstrate a critical understanding of the world's historical, literary, philosophical and artistic traditions;	17.6% (3)	76.5% (13)	5.9% (1)	0.0% (0)	3.12	17
98. Understand the dynamics of cultural diversity, of competing economic and political systems, and of complex moral and ethical issues;	29.4% (5)	58.8% (10)	11.8% (2)	0.0% (0)	3.18	17
99. Understand the nature of and engage in ethical behavior and responsible citizenship;	35.3% (6)	58.8% (10)	5.9% (1)	0.0% (0)	3.29	17
				answere	ed question	17
				skippe	ed question	3

38. Questions 93-102 The University has formulated ten desired "Characteristics of the Murray State University Graduate." Please indicate how effective your MSU experience was in enhancing your abilities in each area.

100. Understand the importance of the behaviors necessary to maintain a healthy lifestyle;	52.9% (9)	47.1% (8)	0.0% (0)	0.0% (0)	3.53	17
101. Demonstrate mastery of a chosen field of study;	64.7% (11)	35.3% (6)	0.0% (0)	0.0% (0)	3.65	17
102. Value intellectual pursuit and continuous learning in a changing world.	64.7% (11)	35.3% (6)	0.0% (0)	0.0% (0)	3.65	17
				answered	d question	17
				skipped	d question	3
Dy	7					

39. 103. What do you expect to do after you graduate?

		esponse ercent	Response Count
I am unsure of my immediate plans.		5.6%	1
I will look for a job.		5.6%	1
I will continue working in the position I now have.		0.0%	0
I will work at a position I recently accepted.		0.0%	0
I will do additional undergraduate work.		0.0%	0
I will go to graduate school.		88.9%	16
I will go to law school.		0.0%	0
I will go to medical school.		0.0%	0
I will go to other professional school.		0.0%	0
I will not work or attend school.		0.0%	0
	answered q	uestion	18
	skipped q	uestion	2



41. 105. If you intend to work full-time, what do you expect your salary to be? answered question 17 skipped question 3

41. 105. If you intend to work full-time, what do you expect your salary to be?

question	17
	question


42. 106. If you intend to continue your education, please indicate which statement best describes the institution you will attend.

		Response Percent	Response Count
Murray State University		47.1%	8
University/College in Kentucky		0.0%	0
University/College outside Kentucky		47.1%	8
Does not apply		5.9%	1
	answere	ed question	17
	skipp	ed question	3

43. 107. "I would recommend Murray State University to a prospective student."

	Response Percent	Response Count
Strongly agree	50.0%	9
Agree	44.4%	8
Disagree	0.0%	0
Strongly disagree	5.6%	1
	answered question	18
	skipped question	2

44. Feedback:	
	Response Count
	4
answered question	4
skipped question	16



<u> </u>		
<u> </u>		
Dy		

Career & Technical Education (associate's)			0.0%	C
Career & Technical Education (bachelor's)			0.0%	C
Criminal Justice			0.0%	C
Elementary School Education			0.0%	(
Health & Physical Education			0.0%	(
Interdisciplinary Early Childhood Education			0.0%	(
Learning & Behavior Disorders		\ \	0.0%	(
Middle School Education)	0.0%	
		/		
$\square n/2$				



