MSU Senior Survey

1. 1. Graduation Date					
Month					
	Мау	August	December	Response 15	
			answered question	15	
			skipped question	0	

3. 3. Ethnic Background

		Response Percent	Response Count
White		85.7%	12
Black/African-American		7.1%	1
Asian		0.0%	0
Hispanic/Latino		0.0%	0
American Indian/Alaskan Native		0.0%	0
Native Hawaiian/Other Pacific Islander		0.0%	0
Two or more races		7.1%	1
	answer	ed question	14
	skipp	ed question	1

4. 4. Are you a U.S. citizen?

	Response Percent	Response Count
Yes	93.3%	14
No	6.7%	1
	answered question	15
	skipped question	0

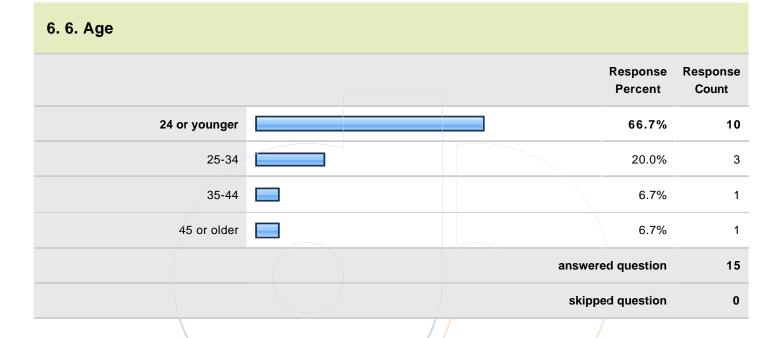
5. 5. What is your residency classification at MSU?

	Response	Response
	Percent	Count
In-state	86.7%	13
Out-of-state	13.3%	2
International	0.0%	0
	answered question	15
	skipped question	0







5. 5. What is your residency classification at MSU? answered question 15 skipped question 0



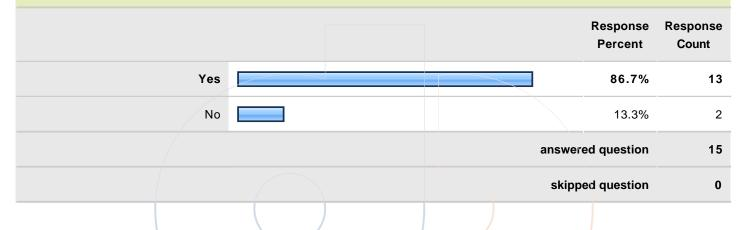
7. 7. Has either of your parents received a bachelor's degree?			
	Response Percent	Response Count	
Yes	26.7%	4	
No	73.3%	11	
	answered question	15	
	skipped question	0	






13. 13. In which Residential College are you a member?	
answered question	15
skipped question	0

14. 14. Have you ever received any type of Financial Aid while at MSU? (scholarships, grants, work-study, etc.)



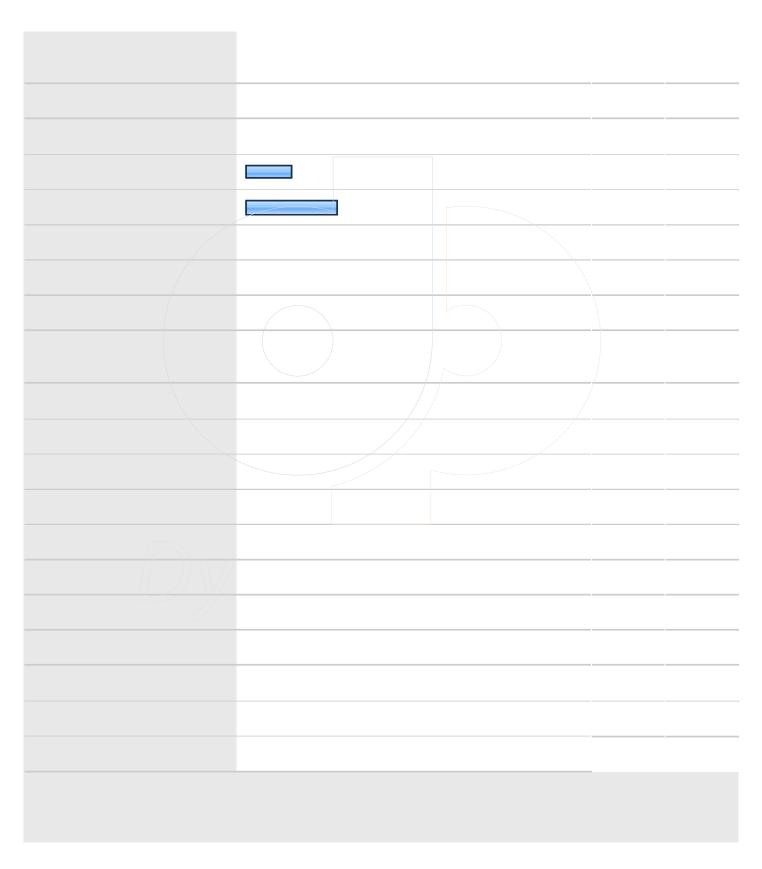
15. 15. How many years will it take you to complete your degree from the point of your initial enrollment in college (including any time at a previous institution)?


	Response Percent	Response Count
Two	0.0%	0
Three	6.7%	1
Four	33.3%	5
Five	26.7%	4
Six	6.7%	1
More than six	26.7%	4
	answered question	15
	skipped question	0

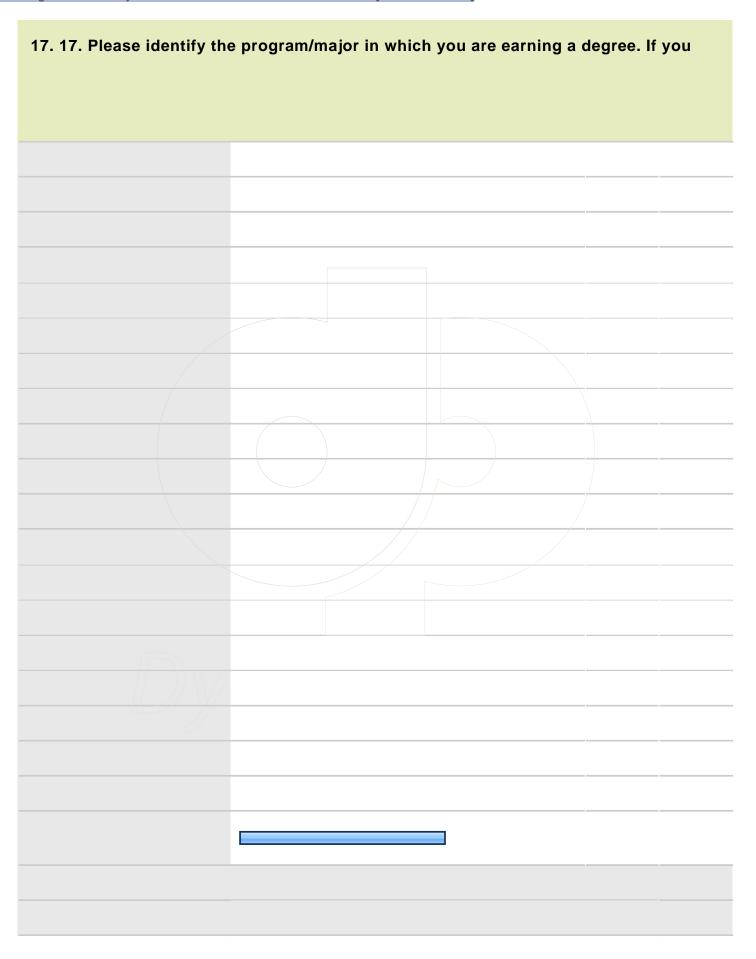


17. 17. Please identify the program/major in which you are earning a degree. If you have a double major, check both of your majors. (Note: Liberal Arts and Integrated Studies Students, check Liberal Arts or Integrated Studies. Do not check your field of study as a major.)

	Response Percent	Response Count
Accounting	0.0%	0
Advertising	0.0%	0
Agricultural Science & Technology (associate's)	0.0%	0
Agricultural Science (bachelor's)	0.0%	0
Animal Technology/Animal-Equine	0.0%	0
Animal Technology/Vet Tech, Pre-Vet	0.0%	0
Applied Physics	0.0%	0
Art	0.0%	0
Athletic Training	0.0%	0
Biology	0.0%	0
Business Administration (associate's)	0.0%	0
Business Administration (bachelor's)	6.7%	1
Career & Technical Education (associate's)	0.0%	0
Career & Technical Education (bachelor's)	0.0%	0
Chemistry	0.0%	0
Civil Engineering Technology (associate's)	0.0%	0
	answered question	15
	skipped question	0









17. 17. Please identify the program/major in which you are earning a degree. If you have a double major, check both of your majors. (Note: Liberal Arts and Integrated Studies Students, check Liberal Arts or Integrated Studies. Do not check your field of study as a major.)

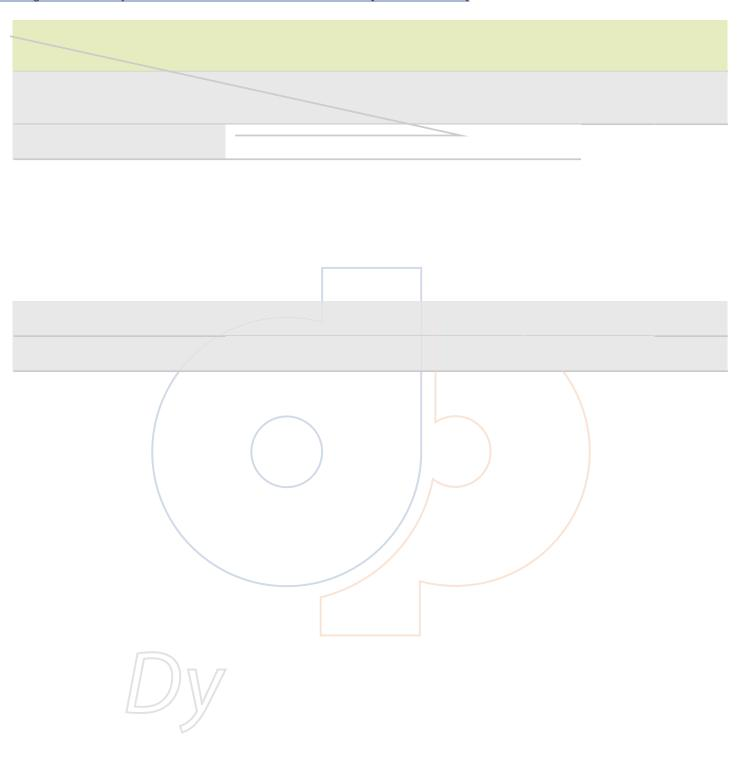
Television Production	0.0%	0
Theatre	0.0%	0
Wildlife & Conservation Biology	0.0%	0
	answered question	15
	skipped question	0

18. 20. What is the highest degree you eventually hope to receive?

	Response F Percent	Response Count
Associate	0.0%	0
Baccalaureate	73.3%	11
Graduate	20.0%	3
Professional	6.7%	1
	answered question	15
	skipped question	0





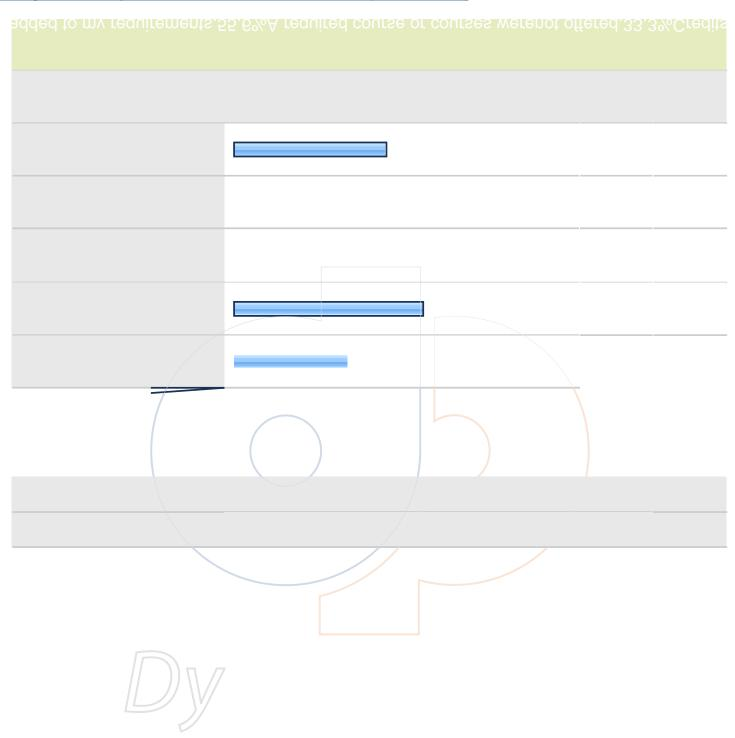


	Response Percent	Response Count
Yes	86.7%	13
No	13.3%	2
	answered question	15
	skipped question	0

25. 27. Did it take you an extra semester or more to complete degree requirements at Murray State?

		Response Percent	Response Count
Y	s	60.0%	9
\	0	40.0%	6
		answered question	15
		skipped question	0





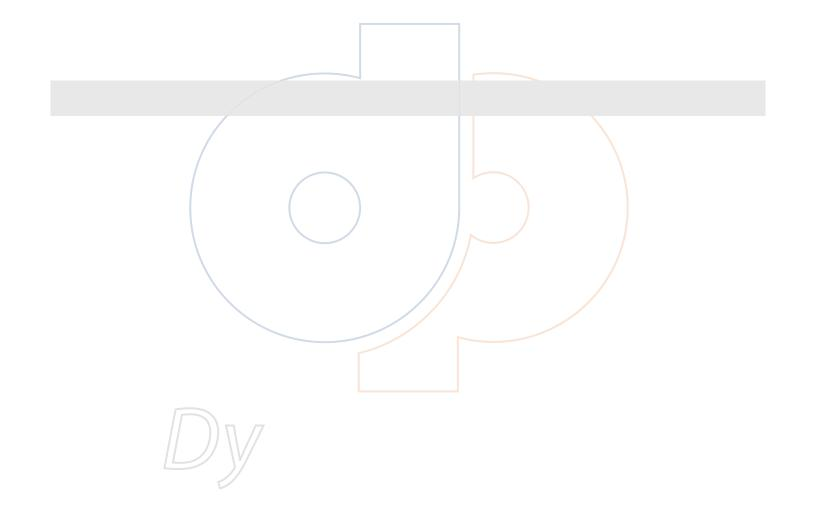
26. 28. Why did it take you an extra semester or more? answered question 9 skipped question 6

27. 29. Did you have trouble getting any course(s) you needed while at Murray State?

		Response Percent	Response Count
Yes		33.3%	5
No		66.7%	10
	answe	red question	15
	skip	ped question	0


28. 30. Why did you have trouble getting the course?

	Response Percent	Response Count
The course was not offered the semester I needed it.	80.0%	4
The course was not offered at hours convenient to my work schedule.	0.0%	0
The course was not offered at hours suitable for my school schedule.	20.0%	1
All course sections were closed.	0.0%	0
I was unaware of the prerequisites for the course.	0.0%	0
	answered question	5
	skipped question	10



31. 33. Which statement best describes your experience with academic advising in your major/area?


	Response Percent	Response Count
Cannot judge; I did not make use of the opportunity.	0.0%	0
I was satisfied with information my adviser provided.	80.0%	12
Advice was inaccurate, incomplete, or misleading.	13.3%	2
My adviser was not available.	6.7%	1
	answered question	15
	skipped question	0







31. 33. Which statement best describes your experience with academic advising in your major/area?

answered question



satisfied. satisfied.	each of these items, indicate the extent to which you we	re



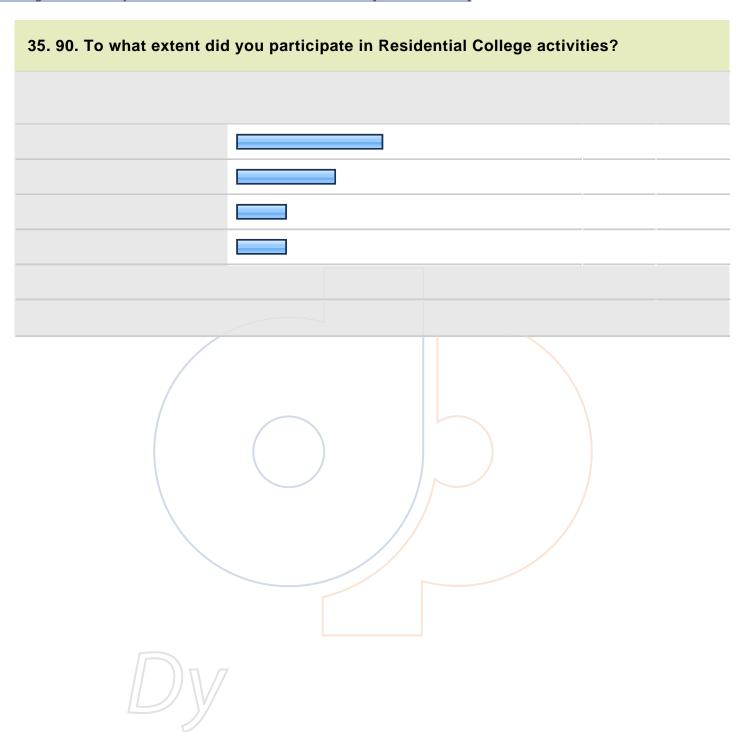


68. International student support services	6.7% (1)	20.0% (3)	0.0% (0)	0.0% (0)	73.3% (11)	3.25	
69. Internet and wireless access for study and research needs	21.4% (3)	42.9% (6)	14.3% (2)	0.0% (0)	21.4%	3.09	
70. Intramural Sports and Recreation	14.3% (2)	35.7% (5)	0.0% (0)	0.0% (0)	50.0% (7)	3.29	
71. LGBT programs	0.0% (0)	7.1% (1)	0.0% (0)	0.0% (0)	92.9% (13)	3.00	
72. Lowry Center/Developmental courses and tutoring	0.0% (0)						

34. Questions 56-89For each of these services, activities or programs that you used, please indicate the extent to which you were satisfied that they met your needs. For those that you did not use, mark the "Did Not Use" option.

82. Student Disability Services (SDS)	0.0% (0)	7.1% (1)	7.1% (1)	0.0% (0)	85.7% (12)	2.50	14
83. Transcript requests	0.0% (0)	57.1% (8)	14.3% (2)	0.0% (0)	28.6% (4)	2.80	14
84. Student Support Services (SSS)	0.0% (0)	14.3% (2)	14.3% (2)	0.0% (0)	71.4% (10)	2.50	14
85. Transfer Center	7.1% (1)	28.6% (4)	7.1% (1)	0.0% (0)	57.1% (8)	3.00	14
86. University Counseling Services	0.0% (0)	7.1% (1)	7.1% (1)	7.1% (1)	78.6% (11)	2.00	14
87. Veteran Services	0.0% (0)	14.3% (2)	0.0% (0)	0.0% (0)	85.7% (12)	3.00	14
88. Wellness Center	21.4%	42.9% (6)	0.0% (0)	0.0% (0)	35.7% (5)	3.33	14
89. Women's Center	0.0% (0)	7.1% (1)	0.0% (0)	0.0% (0)	92.9% (13)	3.00	14
					answered o	question	15
					skipped (question	0






35. 90. To what extent did you participate in Residential College activities? answered question 14 skipped question 1

36. 91. Which phrase best describes your opinion of Residential Colleges?

		Response Percent	Response Count
Not familiar with Residential Colleges		28.6%	4
Very positive		21.4%	3
Positive		28.6%	4
Negative		14.3%	2
Very negative		7.1%	1
	answer	ed question	14
	skipp	ed question	1


37. 92. When you graduate how many times will you have studied abroad during your university career?

	Response Percent	Response Count
None	92.9%	13
One	7.1%	1
Two	0.0%	0
Three or more	0.0%	0
	answered question	14
	skipped question	1



38. Questions 93-102 The University has formulated ten desired "Characteristics of the Murray State University Graduate." Please indicate how effective your MSU experience was in enhancing your abilities in each area.

				skipped	l question	3
				answered	question	12
102. Value intellectual pursuit and continuous learning in a changing world.	8.3% (1)	75.0% (9)	16.7% (2)	0.0% (0)	2.92	12
101. Demonstrate mastery of a chosen field of study;	8.3% (1)	66.7% (8)	25.0% (3)	0.0% (0)	2.83	12
100. Understand the importance of the behaviors necessary to maintain a healthy lifestyle;	0.0% (0)	75.0% (9)	25.0% (3)	0.0% (0)	2.75	12






39. 103. What do you expect to do after you graduate?	
answered question	13
skipped question	2

40. 104. If you are already employed, how closely related is your job to your field of study?


	Response Percent	Response Count
Extremely close	15.4%	2
Somewhat close	15.4%	2
Somewhat different	0.0%	0
Extremely different	7.7%	1
I cannot determine	7.7%	1
Does not apply	53.8%	7
	answered question	13
	skipped question	2



41. 105. If you intend to work full-time, what do yo	ou expect your salary	y to be?	
		Response Percent	Response
	7		
		ed question	13
	skipp	ed question	2



44. Feedback:	
	Response Count
	2
answered question	2
skipped question	13




45. 17. Please identify the program/major in which you are earning a degree. If you have a double major, check both of your majors. (Note: Liberal Arts and Integrated Studies Students, check Liberal Arts or Integrated Studies. Do not check your field of study as a major.)

		answered	Response Percent	Response Count
Accounting Accounting				
	\			
			ed question	0
		skipp	ed question	15

Career & Technical Education (associate's)			0.0%	
Career & Technical Education (bachelor's)			0.0%	
Criminal Justice			0.0%	
Elementary School Education			0.0%	
Health & Physical Education			0.0%	
nterdisciplinary Early Childhood Education			0.0%	
Learning & Behavior Disorders	\		0.0%	
Middle School Education			0.0%	

45. 17. Please identify the program/major in which you are earning a degree. If you have a double major, check both of your majors. (Note: Liberal Arts and Integrated Studies Students, check Liberal Arts or Integrated Studies. Do not check your field of study as a major.)

Sociology	0.0%	0
History	0.0%	0
Liberal Arts	0.0%	0
French	0.0%	0
German	0.0%	0
Japanese	0.0%	0
Spanish	0.0%	0
Music	0.0%	0
Music Business	0.0%	0
Psychology	0.0%	0
Theatre	0.0%	0
Biology	0.0%	0
Wildlife & Conservation Biology	0.0%	0
	answered question	0
	skipped question	15



45. 17. Please identify the program/major in which you are earning a degree. If you have a double major, check both of your majors. (Note: Liberal Arts and Integrated Studies Students, check Liberal Arts or Integrated Studies. Do not check your field of study as a major.)

Integrated Studies (BIS)	0.0%	0
General Studies (associate's)	0.0%	0
	answered question	0
	skipped question	15

