
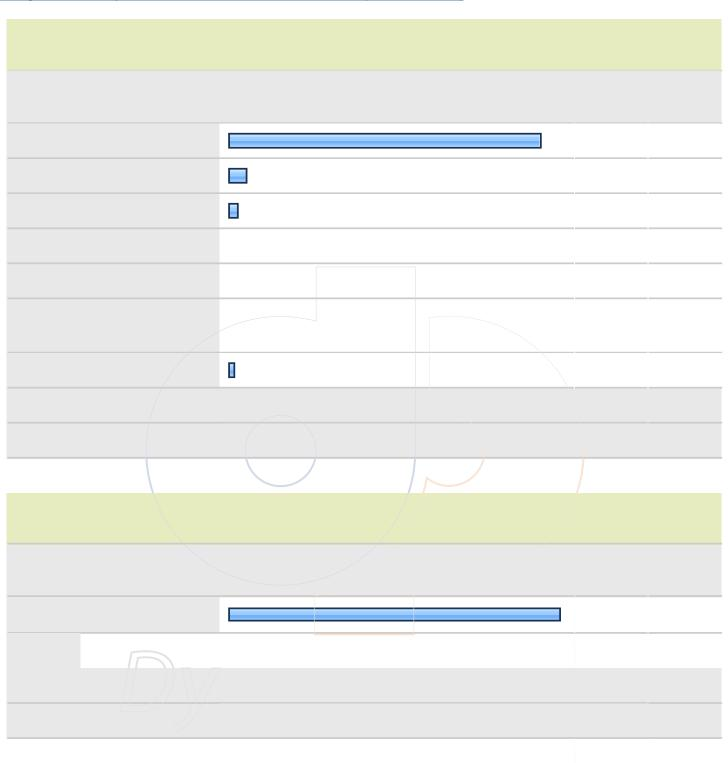

MSU Senior Survey









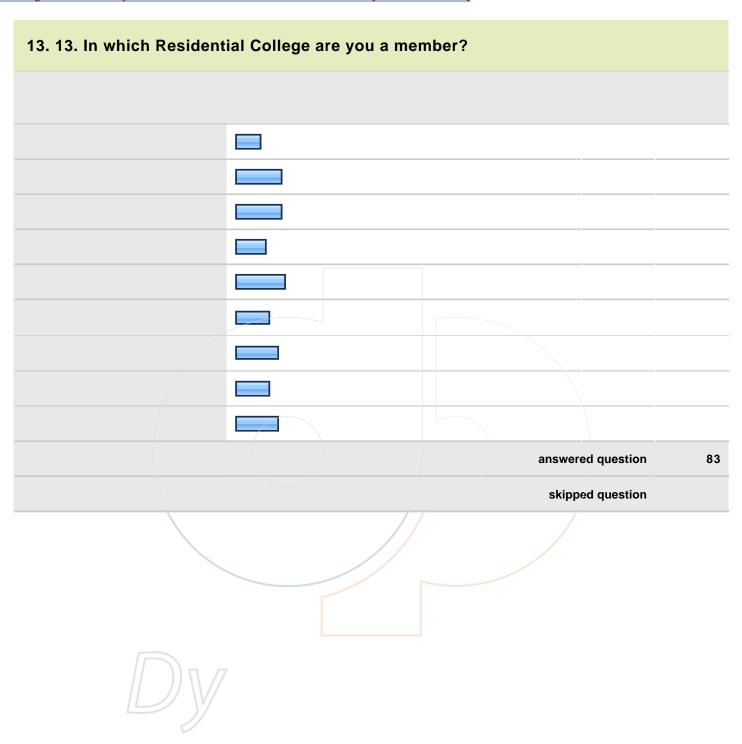
3 3 of 42

5. 5. What is your residency classification at MSU?	
answered question	83
skipped question	0



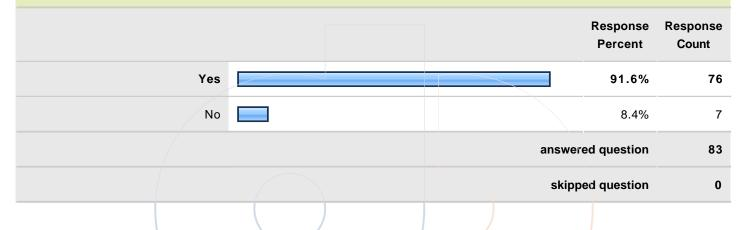







13. 13. In which Residential College are you a member? answered question 83 skipped question 0

14. 14. Have you ever received any type of Financial Aid while at MSU? (scholarships, grants, work-study, etc.)




15. 15. How many years will it take you to complete your degree from the point of your initial enrollment in college (including any time at a previous institution)?

	Response Percent	Response Count
Two	4.8%	4
Three	6.0%	5
Four	51.8%	43
Five	24.1%	20
Six	6.0%	5
More than six	7.2%	6
	answered question	83
	skipped question	0



17. 17. Please identify the program/major in which you are earning a degree. If you have a double major, check both of your majors. (Note: Liberal Arts and Integrated Studies Students, check Liberal Arts or Integrated Studies. Do not check your field of study as a major.)

		Response Percent	Response Count
Accounting		0.0%	0
Advertising		0.0%	0
Agricultural Science & Technology (associate's)		0.0%	0
Agricultural Science (bachelor's)		0.0%	0
Animal Technology/Animal-Equine		0.0%	0
Animal Technology/Vet Tech, Pre-Vet		0.0%	0
Applied Physics		0.0%	0
Art		12.0%	10
Athletic Training		0.0%	0
Biology		0.0%	0
Business Administration (associate's)		0.0%	0
Business Administration (bachelor's)		0.0%	0
Career & Technical Education (associate's)		0.0%	0
Career & Technical Education (bachelor's)		0.0%	0
Chemistry		0.0%	0
Civil Engineering Technology (associate's)		0.0%	0
	answere	ed question	83
	skipp	ed question	0



17. 17. Please identify the program/major in which you are earning a degree. If you have a double major, check both of your majors. (Note: Liberal Arts and Integrated Studies Students, check Liberal Arts or Integrated Studies. Do not check your field of study as a major.)

Television Production	0.0%	0
Theatre	1.2%	1
Wildlife & Conservation Biology	0.0%	0
	answered question	83
	skipped question	0

18. 20. What is the highest degree you eventually hope to receive?


		Response Percent	Response Count
Associate		0.0%	0
Baccalaureate		26.5%	22
Graduate		57.8%	48
Professional		15.7%	13
		answered question	83
		skipped question	0

19. 21. Which best describes your situation?

	Response Percent	Response Count
Did not change major/area	59.0%	49
Did not initially declare major/area	2.4%	2
Changed major/area	38.6%	32
	answered question	83
	skipped question	0







24. 26. Did you take any o	mine dourses willie at in	urray State?	Response Percent	Response Count
Yes			51.8%	43
No			48.2%	40
		answere	d question	83
		skippe	d question	0
25 27 Did it take you an				
23. 27. Did it take you all	extra semester or more t	o complete degree re	equireme	nts at
23. 27. Bid it take you an	extra semester or more t	o complete degree re	equireme	nts at
23. 27. Bid it take you an	extra semester or more t	o complete degree re	equireme	nts at
23. 27. Did it take you an	extra semester or more t	o complete degree re	equireme	nts at
23. 27. Did it take you an	extra semester or more t	o complete degree re	equireme	nts at
23. 27. Did it take you an	extra semester or more t	o complete degree re	equireme	nts at
23. 27. Did it take you all	extra semester or more t	o complete degree re	equireme	nts at

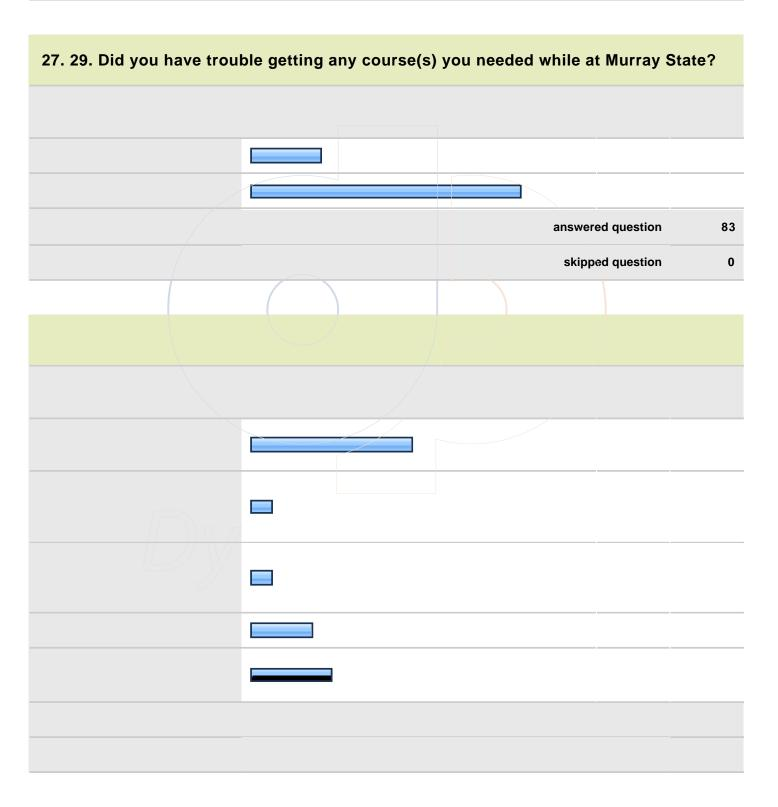
18 18 of 42

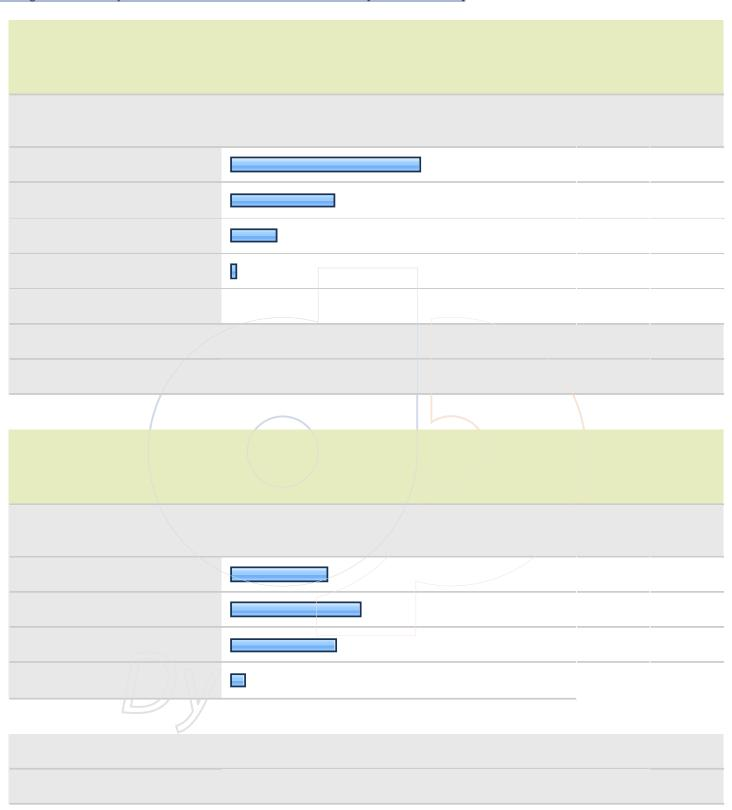
26. 28. Why did it take you an extra semester or more?


		Response Percent	Response Count
Work obligation limited my enrollment.		12.5%	5
Family obligations limited my enrollment.		12.5%	5
Tuition and other costs of attendance limited my enrollment.		7.5%	3
A decision to change majors added to my requirements.		35.0%	14
A required course or courses were not offered.		10.0%	4
Credits were lost transferring to Murray State.		5.0%	2
Other (please specify)		40.0%	16
	answere	ed question	40
	skippe	ed question	43



26. 28. Why did it take you an extra semester or more?	
answered question	40
skipped question	43






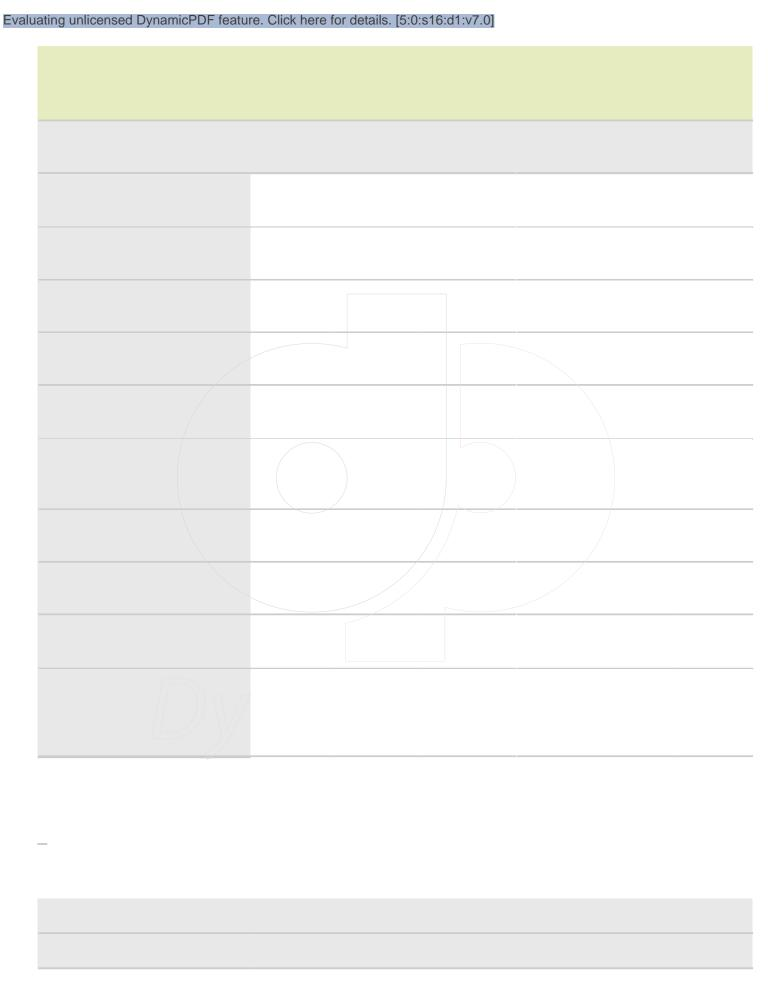


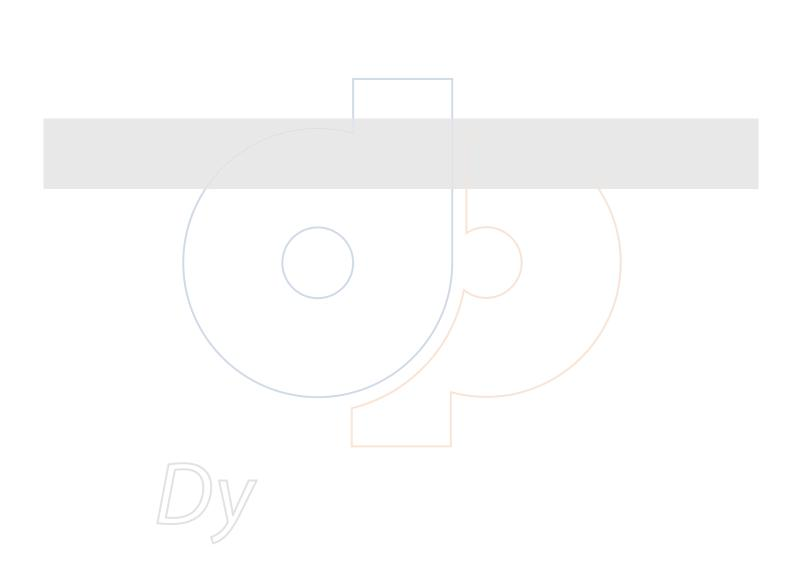
31. 33. Which statement best describes your experience with academic advising in your major/area?

answered question

83







34. Questions 56-89For each of these services, activities or programs that you used, please indicate the extent to which you were satisfied that they met your needs. For those that you did not use, mark the "Did Not Use" option.

Very satisfied	Satisfied	Dissatisfied	Very dissatisfied	Did Not Use	Rating Average	Rating Count
7.8% (6)	6.5% (5)	2.6% (2)	0.0% (0)	83.1% (64)	3.31	7
28.4% (21)	67.6% (50)	4.1% (3)	0.0% (0)	0.0%	3.24	7
11.7%	40.3% (31)	5.2% (4)	0.0% (0)	42.9% (33)	3.11	7
11.7% (9)	31.2% (24)	1.3% (1)	0.0% (0)	55.8% (43)	3.24	7
42.1% (32)	48.7% (37)	1.3% (1)	0.0% (0)	7.9% (6)	3.44	7
15.8% (12)	51.3% (39)	13.2% (10)	2.6% (2)	17.1% (13)	2.97	7
13.0% (10)	53.2% (41)	14.3% (11)	3.9% (3)	15.6% (12)	2.89	7
15.6% (12)	57.1% (44)	3.9% (3)	1.3% (1)	22.1% (17)	3.12	7
14.5% (11)	11.8% (9)	0.0% (0)	0.0% (0)	73.7% (56)	3.55	7
23.4% (18)	39.0% (30)	10.4% (8)	1.3% (1)	26.0% (20)	3.14	7
24.7% (19)	39.0% (30)	2.6% (2)	1.3% (1)	32.5% (25)	3.29	7
	\$\text{satisfied}\$ 7.8% (6) 28.4% (21) 11.7% (9) 11.7% (9) 42.1% (32) 15.8% (12) 13.0% (10) 15.6% (12) 14.5% (11) 23.4% (18)	satisfied Satisfied 7.8% (6) 6.5% (5) 28.4% (21) 67.6% (50) 11.7% 40.3% (9) (31) 11.7% 31.2% (9) (24) 42.1% 48.7% (32) (37) 15.8% 51.3% (12) (39) 13.0% (39) 53.2% (10) (10) (41) (44) 14.5% (11) 11.8% (9) 23.4% (30) 39.0% (30)	satisfied Dissatisfied 7.8% (6) 6.5% (5) 2.6% (2) 28.4% (21) 67.6% (50) 4.1% (3) 11.7% 40.3% (9) 5.2% (4) (9) (31) 1.3% (1) 42.1% 48.7% (32) 1.3% (1) 15.8% 51.3% (12) 13.2% (10) 13.0% (39) 13.2% (10) 15.6% 57.1% (12) 3.9% (3) 14.5% (11) 11.8% (9) 0.0% (0) 14.5% (11) 11.8% (9) 0.0% (0) 23.4% (18) 39.0% (10) 10.4% (8)	satisfied Satisfied Dissatisfied dissatisfied 7.8% (6) 6.5% (5) 2.6% (2) 0.0% (0) 28.4% 67.6% 4.1% (3) 0.0% (0) 11.7% 40.3% 5.2% (4) 0.0% (0) 11.7% 31.2% 1.3% (1) 0.0% (0) 42.1% 48.7% 1.3% (1) 0.0% (0) 42.1% 48.7% 1.3% (1) 0.0% (0) 15.8% 51.3% 13.2% (10) 2.6% (2) 13.0% 53.2% 14.3% (11) 3.9% (3) 15.6% 57.1% 3.9% (3) 1.3% (1) 14.5% 11.8% (9) 0.0% (0) 0.0% (0) 23.4% 39.0% 10.4% (8) 1.3% (1) 24.7% 39.0% 10.4% (8) 1.3% (1)	Very satisfied Satisfied Dissatisfied dissatisfied Very dissatisfied Vuse Not Use 7.8% (6) 6.5% (5) 2.6% (2) 0.0% (0) 83.1% (64) 28.4% (21) 67.6% (50) 4.1% (3) 0.0% (0) 0.0% (0) 11.7% (31) 40.3% (31) 5.2% (4) 0.0% (0) 42.9% (33) 11.7% (9) 31.2% (1) 1.3% (1) 0.0% (0) 55.8% (43) (9) (24) 1.3% (1) 0.0% (0) 7.9% (6) (32) (37) 1.3% (1) 0.0% (0) 7.9% (6) (32) (37) 13.2% (10) 2.6% (2) 17.1% (13) 13.0% (12) 53.2% (10) 2.6% (2) 17.1% (13) 13.0% (10) 41.3% (11) 3.9% (3) 1.3% (1) 22.1% (17) 14.5% (11) 11.8% (9) 0.0% (0) 0.0% (0) 73.7% (56) (11) 11.8% (9) 0.0% (0) 0.0% (0) 73.7% (56) (11) 11.8% (9) 0.0% (0) 0.0% (0) 26.0% (2) (24.7% (28) 39.0% (28) 1.3% (1)<	Very satisfied Satisfied Dissatisfied dissatisfied Very dissatisfied Not Use Rating Average 7.8% (6) 6.5% (5) 2.6% (2) 0.0% (0) 83.1% (64) 3.31 28.4% (21) 67.6% (20) 4.1% (3) 0.0% (0) 0.0% (0) 3.24 11.7% (31) 40.3% (9) 5.2% (4) 0.0% (0) 42.9% (33) 3.11 11.7% (9) 31.2% (1) 0.0% (0) 55.8% (43) 3.24 42.1% (32) 48.7% (37) 1.3% (1) 0.0% (0) 7.9% (6) 3.44 15.8% (32) 51.3% (10) 2.6% (2) 17.1% (13) 2.97 13.0% (39) 13.2% (10) 2.6% (2) 17.1% (13) 2.97 13.0% (10) 53.2% (10) 1.3% (1) 22.1% (17) 3.12 14.5% (10) 1.3% (1) 3.9% (3) 1.3% (1) 26.0% (12) 3.55 23.4% (18) 39.0% (10.4% (8) 1.3% (1) 26.0% (20) 3.14 24.7% 39.0% (18) 2.6% (2) 1.3% (1) 32.5% (3) 3.29

answered question	77
skipped question	6

34. Questions 56-89For each of these services, activities or programs that you used, please indicate the extent to which you were satisfied that they met your needs. For those that you did not use, mark the "Did Not Use" option.

				answered (question	77
7.8% (6)	16.9% (13)	0.0% (0)	0.0% (0)	75.3% (58)	3.32	77
26.3% (20)	52.6% (40)	2.6% (2)	0.0% (0)	18.4% (14)	3.29	76
10.4%	5.2% (4)	0.0% (0)	0.0% (0)	84.4% (65)	3.67	77
15.6% (12)	19.5% (15)	6.5% (5)	0.0% (0)	58.4% (45)	3.22	77
10.4%	23.4% (18)	0.0% (0)	0.0% (0)	66.2% (51)	3.31	77
10.7% (8)	10.7% (8)	0.0% (0)	0.0% (0)	78.7% (59)	3.50	75
13.0% (10)	41.6% (32)	6.5% (5)	1.3% (1)	37.7% (29)	3.06	77
14.3% (11)	6.5% (5)	0.0% (0)	0.0% (0)	79.2% (61)	3.69	77
	(11) 13.0% (10) 10.7% (8) 10.4% (8) 15.6% (12) 10.4% (8) 26.3% (20)	(11) 6.5% (5) 13.0% 41.6% (10) (32) 10.7% (8) 10.4% 23.4% (8) (18) 15.6% (12) (15) 10.4% (8) 26.3% 52.6% (20) (40) 7.8% (6)	(11) 6.5% (5) 0.0% (0) 13.0% 41.6% (32) 6.5% (5) 10.7% (8) 10.7% (8) 0.0% (0) 10.4% 23.4% (8) (18) 0.0% (0) 15.6% 19.5% (12) (15) 6.5% (5) 10.4% (8) 5.2% (4) 0.0% (0) 26.3% 52.6% (20) (40) 2.6% (2)	(11) 6.5% (5) 0.0% (0) 0.0% (0) 13.0% (10) 41.6% (32) 6.5% (5) 1.3% (1) 10.7% (8) 0.0% (0) 0.0% (0) 10.4% (8) 23.4% (8) 0.0% (0) 0.0% (0) 15.6% (12) 19.5% (15) 6.5% (5) 0.0% (0) 10.4% (8) 5.2% (4) 0.0% (0) 0.0% (0) 26.3% (20) 52.6% (2) 0.0% (0) 7.8% (6) 16.9% (20) 0.0% (0) 0.0% (0)	(11) 6.5% (5) 0.0% (0) 0.0% (0) (61) 13.0% (10) 41.6% (32) 6.5% (5) 1.3% (1) 37.7% (29) 10.7% (8) 0.0% (0) 0.0% (0) 78.7% (59) 10.4% (8) 23.4% (0) 0.0% (0) 0.0% (0) 66.2% (51) 15.6% (12) 19.5% (15) 6.5% (5) 0.0% (0) 58.4% (45) 10.4% (8) 5.2% (4) 0.0% (0) 0.0% (0) 84.4% (65) 26.3% (20) 52.6% (2) 0.0% (0) 18.4% (14) 7.8% (6) 16.9% (13) 0.0% (0) 0.0% (0) 75.3% (58)	(11) 6.5% (5) 0.0% (0) 0.0% (0) 3.69 13.0% 41.6% 6.5% (5) 1.3% (1) 37.7% 3.06 10.7% (29) 3.06 10.7% (8) 0.0% (0) 0.0% (0) 78.7% 5.2% 3.50 10.4% 23.4% 0.0% (0) 0.0% (0) 66.2% 3.31 15.6% 19.5% 6.5% (5) 0.0% (0) 58.4% 3.22 10.4% (15) 6.5% (5) 0.0% (0) 84.4% 3.67 26.3% 52.6% 2.6% (2) 0.0% (0) 18.4% 3.29 7.8% (6) 16.9% 0.0% (0) 0.0% (0) 75.3% 3.32



35. 90. To what extent did you participate in Residential College activities?

	Response Percent	Response Count
Did not participate	28.6%	22
Frequently	16.9%	13
Occasionally	26.0%	20
Seldom	28.6%	22
	answered question	77
	skipped question	6





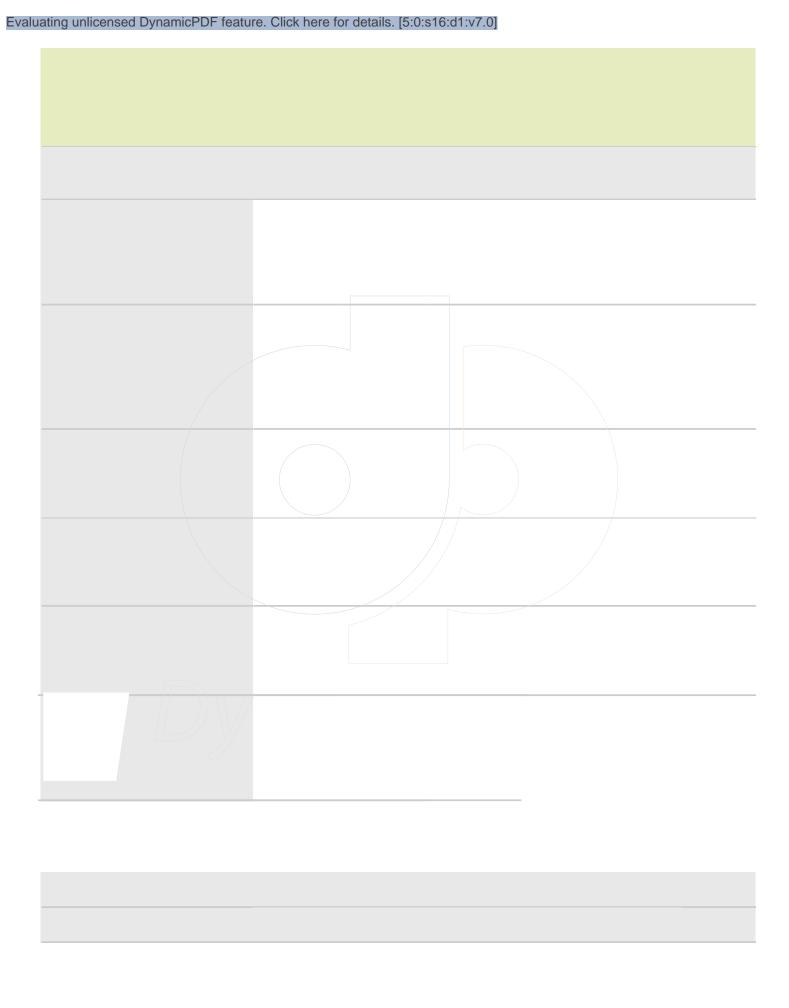
35. 90. To what extent did you participate in Residential College activities? answered question 77 skipped question 6

36. 91. Which phrase best describes your opinion of Residential Colleges?

	Respon Percei	-
Not familiar with Residential Colleges	23	1% 18
Very positive	20.8	3% 16
Positive	50.6	39
Negative	5.2	2% 4
Very negative	0.0	0%
	answered questi	on 77
	skipped questi	on 6


37. 92. When you graduate how many times will you have studied abroad during your university career?

	Response Percent	Response Count
None	65.8%	50
One	27.6%	21
Two	5.3%	4
Three or more	1.3%	1
	answered question	76
	skipped question	7

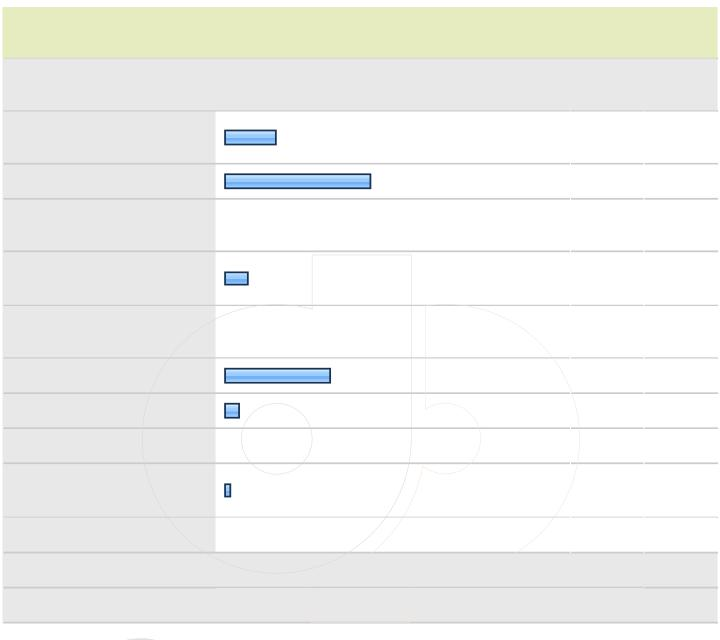


38. Questions 93-102 The University has formulated ten desired "Characteristics of the Murray State University Graduate." Please indicate how effective your MSU experience was in enhancing your abilities in each area.

				skipped	l question	8
				answered	question	75
102. Value intellectual pursuit and continuous learning in a changing world.	60.8% (45)	36.5% (27)	2.7% (2)	0.0% (0)	3.58	74
101. Demonstrate mastery of a chosen field of study;	57.3% (43)	37.3% (28)	5.3% (4)	0.0% (0)	3.52	75
100. Understand the importance of the behaviors necessary to maintain a healthy lifestyle;	50.7% (38)	38.7% (29)	8.0% (6)	2.7% (2)	3.37	75










39. 103. What do you expect to do after you graduate?	
answered question	75
skipped question	8

40. 104. If you are already employed, how closely related is your job to your field of study?


			Response Percent	Response Count
Extremely close			12.3%	9
Somewhat close			11.0%	8
Somewhat different			9.6%	7
Extremely different			12.3%	9
I cannot determine			4.1%	3
Does not apply			50.7%	37
		answe	red question	73
		skipp	ped question	10





41. 105. If you intend to work full-time, what do you expect your salary to be?				

44. Feedback:	
	Response Count
	11
answered question	11
skipped question	72



45. 17. Please identify the program/major in which you are earning a degree. If you have a double major, check both of your majors. (Note: Liberal Arts and Integrated Studies Students, check Liberal Arts or Integrated Studies. Do not check your field of study as a major.)

	Response Percent answered question	Response Count
Accounting Accounting		
7.000diffing		
	answered question	0
	skipped question	83

Career & Technical Education (associate's)			0.0%	
Career & Technical Education (bachelor's)			0.0%	
Criminal Justice			0.0%	
Elementary School Education			0.0%	
Health & Physical Education			0.0%	
nterdisciplinary Early Childhood Education			0.0%	
Learning & Behavior Disorders			0.0%	
Middle School Education			0.0%	

45. 17. Please identify the program/major in which you are earning a degree. If you have a double major, check both of your majors. (Note: Liberal Arts and Integrated Studies Students, check Liberal Arts or Integrated Studies. Do not check your field of study as a major.)

	skipped question	83
	answered question	0
Sociology		

