

MSU Senior Survey

1. 1. Graduation Date

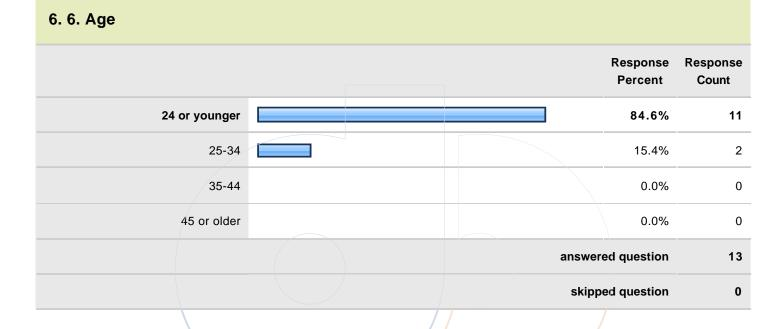
Month

	May	August	December	Response Count
Please select the month and year that you plamtooggaaldatete:	46.2% (6)			
			answered question	13
			skipped question	(

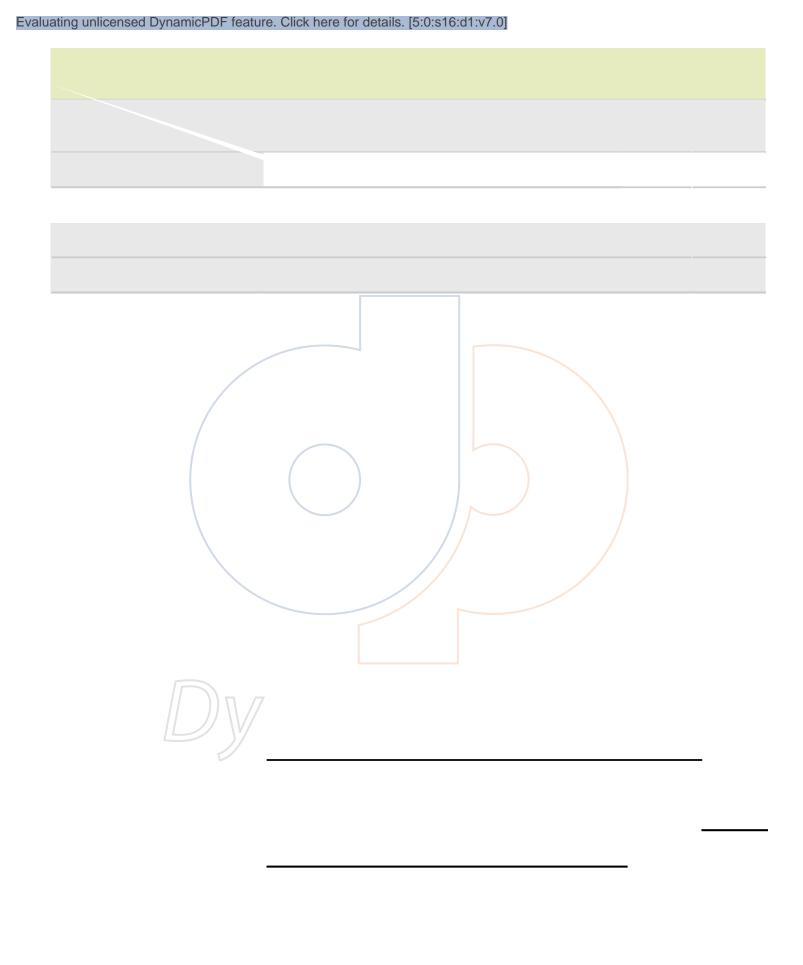





5. 5. What is your residency classification at MSU? answered question 13 skipped question 0



7. 7. Has either of your parents received a bachelor's degree?		
	Response Percent	Response Count
Yes	61.5%	8
No	38.5%	5
	answered question	13
	skipped question	0

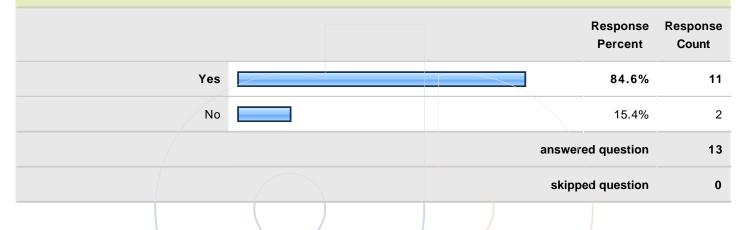






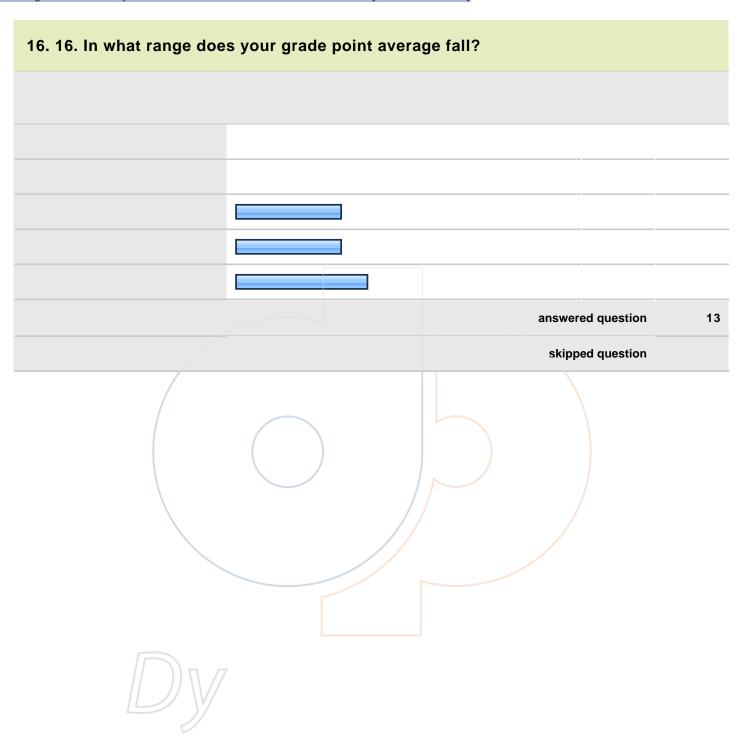
13. 13. In which Residential College are you a member? answered question 13 skipped question 0

14. 14. Have you ever received any type of Financial Aid while at MSU? (scholarships, grants, work-study, etc.)



15. 15. How many years will it take you to complete your degree from the point of your initial enrollment in college (including any time at a previous institution)?

	Response Percent	Response Count
Two	0.0%	0
Three	15.4%	2
Four	46.2%	6
Five	30.8%	4
Six	7.7%	1
More than six	0.0%	0
	answered question	13
	skipped question	0



	Response Percent	Response Count
Accounting	0.0%	0
Advertising	0.0%	0
Agricultural Science & Technology (associate's)	0.0%	0
Agricultural Science (bachelor's)	0.0%	0
Animal Technology/Animal-Equine	100.0%	13
Animal Technology/Vet Tech, Pre-Vet	0.0%	0
Applied Physics	0.0%	0
	answered question	13
	skipped question	0

	skip	ped question	0
	answe	red question	13
German		0.0%	0
Geosciences		0.0%	0
General Studies (associate's)		0.0%	0
French		0.0%	0
Finance		0.0%	0
Exercise Science		0.0%	0
English Education (TESOL)		0.0%	0
English		0.0%	0
Engineering Physics		0.0%	0
Engineering Graphics & Design		0.0%	0
Elementary School Education		0.0%	0
Electromechanical Engineering Technology		0.0%	0
Economics		0.0%	0
Criminal Justice		0.0%	0
Creative Writing (BFA)		0.0%	0
Computer Science		0.0%	0
Computer Information Systems		0.0%	0
Community Health		0.0%	0
Communication Disorders		0.0%	0
Civil Engineering Technology (bachelor's)		0.0%	0

Graphic Communications Media	0.0%	0
Health & Physical Education	0.0%	0
Health Information Administration	0.0%	0
History	0.0%	0
Industrial Technology (associate's)	0.0%	0
Integrated Studies (BIS)	0.0%	0
Interdisciplinary Early Childhood Education	0.0%	0
Interior Design	0.0%	0
International Business	0.0%	0
International Studies	0.0%	0
Japanese	0.0%	0
Journalism	0.0%	0
Learning & Behavior Disorders	0.0%	0
Liberal Arts	0.0%	0
Logistics & Supply Chain Management	0.0%	0
Management	0.0%	0
Manufacturing Technology	0.0%	0
Marketing	0.0%	0
Mathematics	0.0%	0
	answered question	13
	skipped question	0

17. 17. Please identify the program/major in which you are earning a degree. If you have a double major, check both of your majors. (Note: Liberal Arts and Integrated Studies Students, check Liberal Arts or Integrated Studies. Do not check your field of study as a major.)

Middle School Education	0.0%	0
Music	0.0%	0
Music Business	0.0%	0
Nonprofit Leadership Studies	0.0%	0
Nursing	0.0%	0
Nursing/RN to BSN	0.0%	0
Nutrition, Dietetics, & Food Mgmt	0.0%	0
Occupational Safety and Health	0.0%	0
Organizational Communication	0.0%	0
Philosophy	0.0%	0
Physics	0.0%	0
Political Science	0.0%	0
Psychology	0.0%	0
Public Administration	0.0%	0
Public Relations	0.0%	0
Recreation & Leisure Services	0.0%	0
Social Work	0.0%	0
Sociology	0.0%	0
Spanish	0.0%	0
Telecommunications Systems Mgmt	0.0%	0
	answered question	13
	skipped question	0

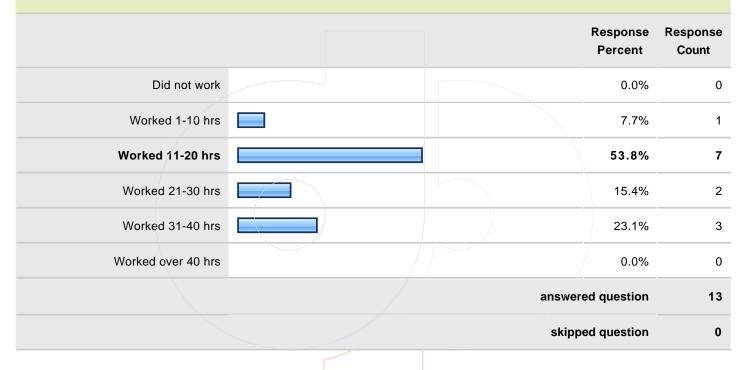
Television Production	0.0%	0
Theatre	0.0%	0
Wildlife & Conservation Biology	0.0%	
	answered question	
	skipped question	0

18. 20. What is the highest degree you eventually hope to receive?

		Response Percent	Response Count
Associate		0.0%	0
Baccalaureate		53.8%	7
Graduate		30.8%	4
Professional		15.4%	2
	ansı	vered question	13
	sk	ipped question	0


19. 21. Which best describes your situation? answered question 13 skipped question 0

20. 22. While school was in session during the past year, how many hours per week, on average, did you work for pay?



21. 23. For the most part, were classes offered at times convenient to you?

		Response Percent	Response Count
Y	Yes	92.3%	12
1	No	7.7%	1
		answered question	13
		skipped question	0



24. 26. Did you take any online courses while at Murray State?


	Response Percent	Response Count
Yes	84.6%	11
No	15.4%	2
	answered question	13
	skipped question	0

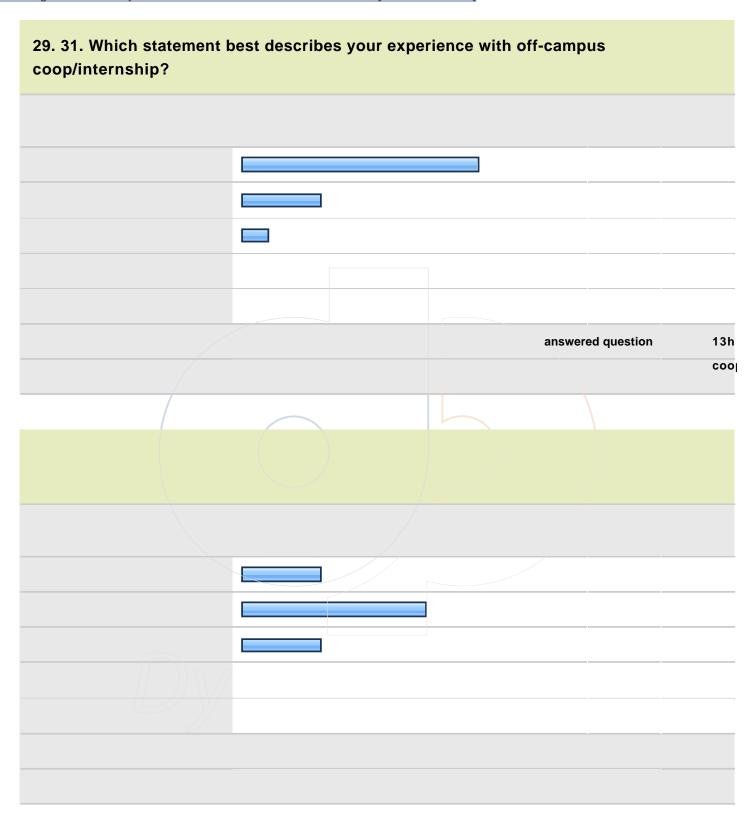
25. 27. Did it take you an extra semester or more to complete degree requirements at Murray State?

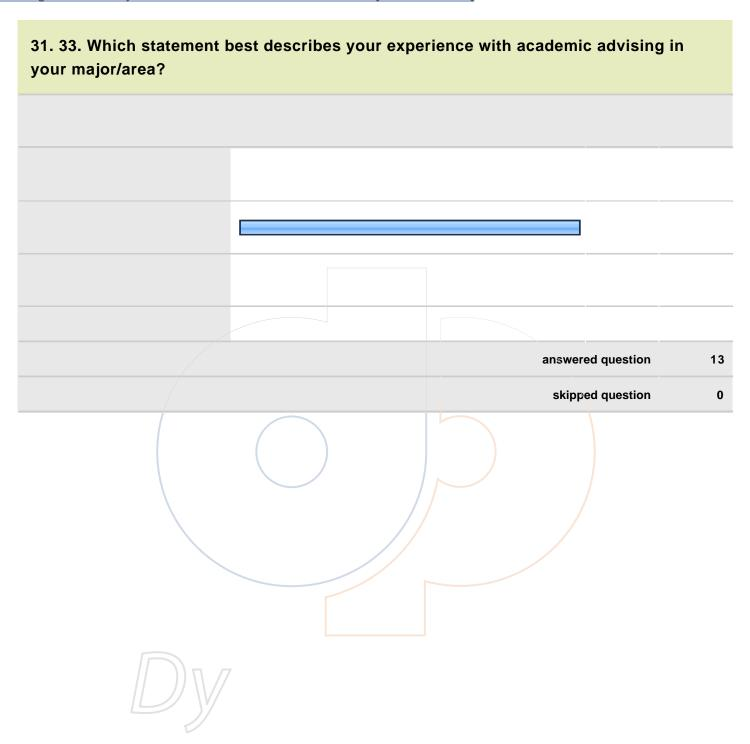
		Response Percent	Response Count
Yes		46.2%	6
No		53.8%	7
	answer	ed question	13
	skipp	ed question	0












31. 33. Which statement best describes your experience with academic advising in your major/area?

answered question



32. Questions 34-48 For each of these items, indicate the extent to which you were satisfied.

46 Effectiveness of library personnel in meeting your information needs	58.3% (7)	33.3% (4)	8.3% (1)	0.0% (0)	3.50	12
47. Access to on-hand or electronic library resources	53.8% (7)	46.2% (6)	0.0% (0)	0.0% (0)	3.54	13
48. Computer, individual and group work spaces available within University Libraries (Waterfield, Pogue and Overby)	50.0% (6)	41.7% (5)	8.3% (1)	0.0% (0)	3.42	12
				answered	I question	13
				skipped	I question	0

33. Questions 49-55 University Studies is designed to offer you a broad base of skills and knowledge and to prepare you for upper division study. Please indicate how effective University Studies at Murray State was in helping you achieve these goals.

Very effective	Effective	Ineffective	Very ineffective	
			answered question	12
			skipped question	1

34. Questions 56-89For each of these services, activities or programs that you used, please indicate the extent to which you were satisfied that they met your needs. For those that you did not use, mark the "Did Not Use" option.

	Very satisfied	Satisfied	Dissatisfied	Very dissatisfied	Did Not Use	Rating Average	Rating Count
56. African-American/Multicultural Student Services	0.0% (0)	7.7% (1)	0.0% (0)	0.0% (0)	92.3% (12)	3.00	13
57. Blackboard/Canvas	38.5% (5)	53.8% (7)	7.7% (1)	0.0% (0)	0.0%	3.31	13
58. Career Services Office	15.4%	46.2% (6)	0.0% (0)	0.0% (0)	38.5% (5)	3.25	13
59. Cultural programming and activities	7.7% (1)	15.4% (2)	0.0% (0)	0.0% (0)	76.9% (10)	3.33	13
60. Degree audit (MAP report)	46.2% (6)	46.2% (6)	0.0% (0)	0.0% (0)	7.7% (1)	3.50	13
61. Financial Aid Office customer service	15.4% (2)	53.8% (7)	7.7% (1)	0.0% (0)	23.1%	3.10	13
62. Dining Services	23.1% (3)	69.2% (9)	0.0% (0)	0.0% (0)	7.7% (1)	3.25	13
63. Graduation Office	23.1%	53.8% (7)	0.0% (0)	0.0% (0)	23.1% (3)	3.30	13
64. Greek life and activities	0.0% (0)	7.7% (1)	0.0% (0)	7.7% (1)	84.6% (11)	2.00	13
65. Health Services	33.3% (4)	50.0% (6)	0.0% (0)	0.0% (0)	16.7% (2)	3.40	12
66. Honor Societies/Departmental Clubs/Special Interest Organizations	15.4% (2)	30.8% (4)	0.0% (0)	0.0% (0)	53.8% (7)	3.33	13
67. International programs and activities	7.7% (1)	15.4% (2)	0.0% (0)	0.0% (0)	76.9% (10)	3.33	13
					answere	d question	13
					skippe	d question	0

34. Questions 56-89For each of these services, activities or programs that you used, please indicate the extent to which you were satisfied that they met your needs. For those that you did not use, mark the "Did Not Use" option.

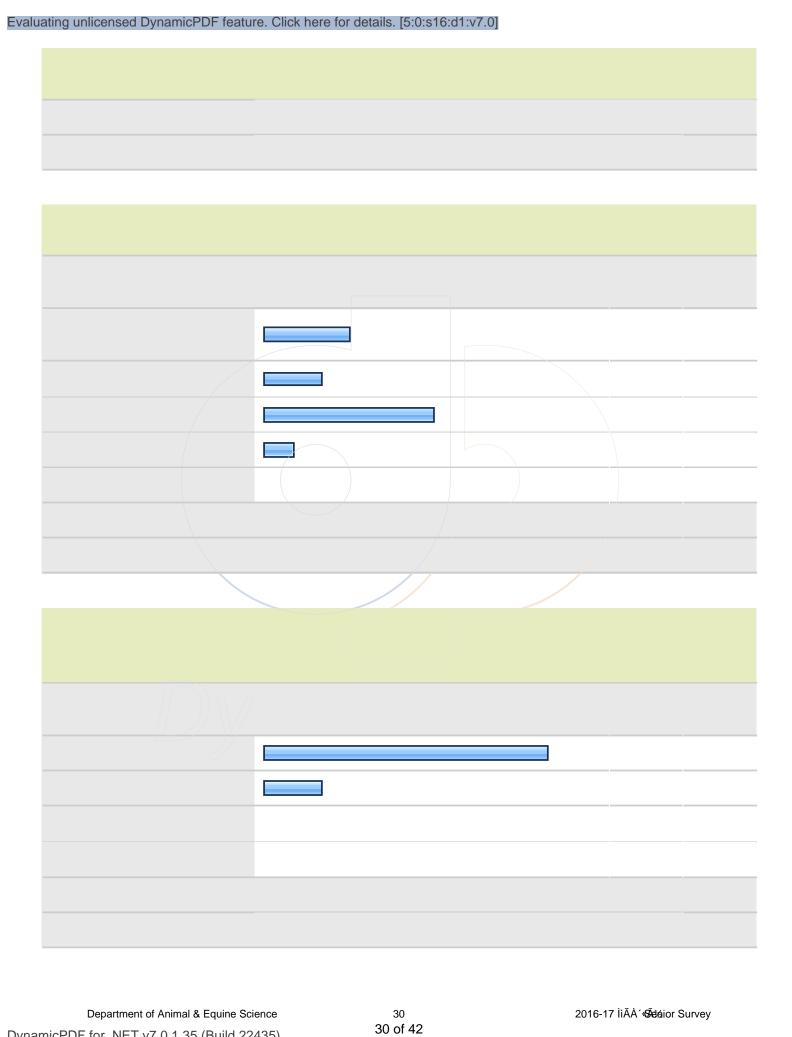
					skipped o	question	
					answered o	question	1
81. Services for non-traditional students	0.0% (0)	15.4% (2)	7.7% (1)	0.0% (0)	76.9% (10)	2.67	1
80. Scholarships/grants/student employment	15.4% (2)	61.5% (8)	7.7% (1)	0.0% (0)	15.4% (2)	3.09	
79. Residential College programming and activities	23.1% (3)	30.8% (4)	0.0% (0)	7.7% (1)	38.5% (5)	3.13	
78. Registration through myGate	46.2% (6)	46.2% (6)	7.7% (1)	0.0% (0)	0.0% (0)	3.38	
77. Public Safety/Security Services	30.8%	38.5% (5)	7.7% (1)	0.0% (0)	23.1%	3.30	
76. Online courses that are not Blackboard or Canvas	15.4% (2)	15.4% (2)	7.7% (1)	0.0% (0)	61.5% (8)	3.20	
75. NCAA Sports	7.7% (1)	7.7% (1)	7.7% (1)	0.0% (0)	76.9% (10)	3.00	
74. MSU web site	38.5% (5)	53.8% (7)	7.7% (1)	0.0% (0)	0.0%	3.31	
73. Library	38.5%	53.8% (7)	7.7% (1)	0.0% (0)	0.0%	3.31	
72. Lowry Center/Developmental courses and tutoring	15.4% (2)	15.4% (2)	7.7% (1)	0.0% (0)	61.5% (8)	3.20	
71. LGBT programs	0.0% (0)	7.7% (1)	0.0% (0)	0.0% (0)	92.3% (12)	3.00	
70. Intramural Sports and Recreation	7.7% (1)	23.1% (3)	0.0% (0)	0.0% (0)	69.2% (9)	3.25	
69. Internet and wireless access for study and research needs	38.5% (5)	61.5% (8)	0.0% (0)	0.0% (0)	0.0%	3.38	
68. International student support services	0.0% (0)	7.7% (1)	0.0% (0)	0.0% (0)	92.3% (12)	3.00	

34. Questions 56-89For each of these services, activities or programs that you used, please indicate the extent to which you were satisfied that they met your needs. For those that you did not use, mark the "Did Not Use" option.

				answered	question	13
15.4% (2)	0.0% (0)	0.0% (0)	0.0% (0)	84.6% (11)	4.00	13
53.8% (7)	30.8% (4)	7.7% (1)	0.0% (0)	7.7% (1)	3.50	13
7.7% (1)	0.0% (0)	0.0% (0)	0.0% (0)	92.3% (12)	4.00	13
15.4% (2)	0.0% (0)	0.0% (0)	7.7% (1)	76.9% (10)	3.00	13
15.4% (2)	7.7% (1)	7.7% (1)	0.0% (0)	69.2% (9)	3.25	13
	7.7% (1)	0.0% (0)	0.0% (0)	76.9% (10)	3.67	13
7.7% (1)	38.5% (5)	7.7% (1)	0.0% (0)	46.2% (6)	3.00	13
7 7% (1)	0.0% (0)	0.0% (0)	7.7% (1)	84.6% (11)	2.50	13
	7.7% (1) 7.7% (1) 15.4% (2) 15.4% (2) 7.7% (1) 53.8% (7) 15.4%	7.7% (1) 0.0% (0) 7.7% (1) 38.5% (5) 15.4% (2) 7.7% (1) 15.4% (2) 0.0% (0) 7.7% (1) 0.0% (0) 53.8% (7) 30.8% (4)	7.7% (1) 0.0% (0) 0.0% (0) 7.7% (1) 38.5% (5) 7.7% (1) 15.4% (2) 7.7% (1) 0.0% (0) 15.4% (2) 0.0% (0) 0.0% (0) 7.7% (1) 0.0% (0) 0.0% (0) 53.8% (7) 30.8% (4) 7.7% (1)	7.7% (1) 0.0% (0) 0.0% (0) 7.7% (1) 7.7% (1) 38.5% (5) 7.7% (1) 0.0% (0) 15.4% (2) 7.7% (1) 7.7% (1) 0.0% (0) 15.4% (2) 0.0% (0) 0.0% (0) 7.7% (1) 7.7% (1) 0.0% (0) 0.0% (0) 7.7% (1) 7.7% (1) 0.0% (0) 0.0% (0) 0.0% (0) 53.8% (7) 30.8% (4) 7.7% (1) 0.0% (0)	7.7% (1) 0.0% (0) 0.0% (0) 7.7% (1) (11) 7.7% (1) 38.5% (5) 7.7% (1) 0.0% (0) 46.2% (6) 15.4% (2) 7.7% (1) 0.0% (0) 0.0% (0) 76.9% (10) 15.4% (2) 7.7% (1) 7.7% (1) 0.0% (0) 69.2% (9) 15.4% (2) 0.0% (0) 0.0% (0) 7.7% (1) 76.9% (10) 7.7% (1) 0.0% (0) 0.0% (0) 0.0% (0) 92.3% (12) 53.8% (7) 30.8% (4) 7.7% (1) 0.0% (0) 7.7% (1) 15.4% (7) 0.0% (0) 0.0% (0) 84.6%	7.7% (1) 0.0% (0) 0.0% (0) 7.7% (1) (11) 2.50 7.7% (1) 38.5% (5) 7.7% (1) 0.0% (0) 46.2% (6) 3.00 15.4% (2) 7.7% (1) 0.0% (0) 0.0% (0) 76.9% (10) 3.67 15.4% (2) 7.7% (1) 7.7% (1) 0.0% (0) 69.2% (9) 3.25 15.4% (2) 0.0% (0) 0.0% (0) 7.7% (1) 76.9% (10) 3.00 7.7% (1) 0.0% (0) 0.0% (0) 7.7% (1) 76.9% (10) 3.00 7.7% (1) 0.0% (0) 0.0% (0) 7.7% (1) 76.9% (10) 3.50 15.4% 0.0% (0) 0.0% (0) 0.0% (0) 7.7% (1) 3.50



35. 90. To what extent did you participate in Residential College activities?							
	Response Percent	Response Count					
Did not participate	33.3%	4					
Frequently	8.3%	1					
Occasionally	33.3%	4					
Seldom	25.0%	3					
	answered question	12					
	skipped question	1					




raduate." Please indicate	ed ten desired "Characteristics of the how effective your MSU experience

38. Questions 93-102 The University has formulated ten desired "Characteristics of the Murray State University Graduate." Please indicate how effective your MSU experience was in enhancing your abilities in each area.

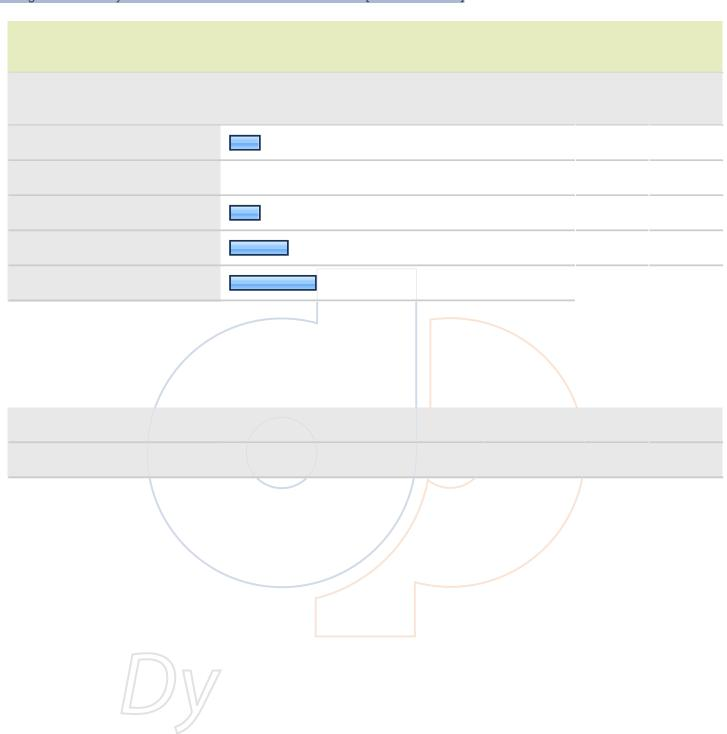
100. Understand the importance of the behaviors necessary to maintain a healthy lifestyle;	54.5% (6)	36.4% (4)	0.0% (0)	9.1% (1)	3.36	11
101. Demonstrate mastery of a chosen field of study;	54.5% (6)	45.5% (5)	0.0% (0)	0.0% (0)	3.55	11
102. Value intellectual pursuit and continuous learning in a changing world.	54.5% (6)	36.4% (4)	9.1% (1)	0.0% (0)	3.45	11
				answered	question	11
				skipped	question	2







39. 103. What do you expect to do after you gradu	ate?	
	answered question	12
	skipped question	
	<u>/</u>	



41. 105. If you intend to work full-time, what do you expect your salary to be? answered question 12 skipped question 1


42. 106. If you intend to continue your education, please indicate which statement best describes the institution you will attend.

		Response Percent	Response Count
Murray State University		41.7%	5
University/College in Kentucky		0.0%	0
University/College outside Kentucky		8.3%	1
Does not apply		50.0%	6
	answer	ed question	12
	skipp	ed question	1

43. 107. "I would recommend Murray State University to a prospective student."

	Response Percent	Response Count
Strongly agree	76.9%	10
Agree	15.4%	2
Disagree	0.0%	0
Strongly disagree	7.7%	1
	answered question	13
	skipped question	0

44. Feedback:	
	Response Count
	3
answered question	3
skipped question	10




			answered	Response Percent	Response Count
Accounting Accounting					
		7			
			\		
			/		
		/			
			answer	ed question	0
			skipp	ed question	13

Career & Technical Education (associate's)			0.0%	
Career & Technical Education (bachelor's)			0.0%	
Criminal Justice			0.0%	
Elementary School Education			0.0%	
Health & Physical Education			0.0%	
nterdisciplinary Early Childhood Education			0.0%	
Learning & Behavior Disorders			0.0%	
Middle School Education			0.0%	

45. 17. Please identify the program/major in which you are earning a degree. If you have a double major, check both of your majors. (Note: Liberal Arts and Integrated Studies Students, check Liberal Arts or Integrated Studies. Do not check your field of study as a major.)

Sociology	0.0%	0
History	0.0%	0
Liberal Arts	0.0%	0
French	0.0%	0
German	0.0%	0
Japanese	0.0%	0
Spanish	0.0%	0
Music	0.0%	0
Music Business	0.0%	0
Psychology	0.0%	0
Theatre	0.0%	0
Biology	0.0%	0
Wildlife & Conservation Biology	0.0%	0
	answered question	0
	skipped question	13



Integrated Studies (BIS)	0.0%	0
General Studies (associate's)	0.0%	0
	answered question	0
	skipped question	13

